Digital Access: Decision 2A, 3A, 3D, & 6 TCLAS Initiative Kickoff Webinar

Welcome and Congratulations on your Award!









Andrew Hodge Director, Innovative Instructional Models Melissa Lautenschlager Director, Instructional Materials and Implementation Michelle Reeves State Dyslexia Coordinator Colby Self Director, Texas Tutoring Supports



Agenda and FYIs for Today's Webinar

Agenda

- 1. Welcome and Introductions
- 2. TCLAS Award Next Steps
- 3. Digital Access Walkthrough
- 4. Recap Next Steps

FYIs



Please ask questions and drop them in the **Question and Answer** box in Zoom



This **recording and these slides will be posted** on tea.texas.gov/tclas shortly after this webinar concludes



TCLAS Next Steps



What: Complete Award Confirmation Survey and re-commit to program assurances for all awarded supports
When: Due by 11:59 PM CT on September 10th





What: Complete Program Onboarding by:

- Attending mandatory support-specific kickoff webinars
- Completing additional onboarding as outlined in pdf attachment to award confirmation survey (also reviewed in this webinar)
 When: September 13th- 21st





What: Complete eGrants Application:


- Complete eGrants Application to receive your Notice of Grant Agreement (NOGA)
- Optional Supports: TCLAS eGrant Calculator Available for LEAs and eGrants Webinar and Office Hours

When: Open Mid-September; Closes October 29th (Processed on first-come, first served basis

FYI - All of this information is detailed in your award confirmation email and the attached PDF!



Onboarding Webinar Schedule



9/6	9/7	9/8		9/9	9/10
[Labor Day]	Award notification & confirmation survey sent			9am-10am: TCLAS Launch Webinar	Confirmation survey due
9/13	9/14	9/15		9/16	9/17
9am-10am: TCLAS Launch	4pm-5pm: Decision 10	 10:30am 3B 2:30pm-3 (Decision 4-5pm: D 	m: Decision 1 -11:30am: Decision 3:30pm: Print Access as 2B & 3C) Digital Access as 2A, 3A, 3D, & 6)	 9am-10am: Decision 9A 10:30am-11:30am: Decision 9B 1pm-2pm: Decision 9C We Are RIMSI) Here Decision 2A & 2C (SAVL) 	9am-10am: eGrants
9/20	9/21	9/22	And a little bit	9/23	9/24
9am-10am: Decision 3E	 9am-10am: Decision 8 1pm-2pm: Decision 5 2:30pm-3:30pm: Decision 4 4pm-5pm: Decision 7 		about 3E, TX College Bridge too!		9am-10am: eGrants office hours
					10/1, 10/15, and 10/29

All webinar registration links are available on tea.texas.gov/tclas Recordings and slides will also be posted on tea.texas.gov/tclas 9am-10am: eGrants office hours




Today's Focus: Access the Following Digital Products

Decision Point	Short Registration Link
2A & 3A: HQIM Core & Online Supplement	bit.ly/Access_2A3A
3D: Dyslexia Tool	bit.ly/Access_3D
3E: College Prep Math and English	bit.ly/Access_3E
6: Tutoring	bit.ly/Access_6



Onboarding Webinar Schedule



9/6	9/7	9/8	9/9	9/10
Labor Day	Award notification & confirmation survey sent		9am-10am: TCLAS Award Kick- Off Webinar	Confirmation survey due
9/13	9/14	9/15	9/16	9/17
9am-10am: TCLAS Award Kick- Off Webinar	4pm-5pm: Decision 10	 9am-10am: Decision 1 10:30am-11:30am: Decision 3B 2:30pm-3:30pm: Print Access (Decisions 2B & 3C) 4-5pm: Digital Access (Decisions 2A, 3A, 3D, & 6) 	 9am-10am: Decision 9A 10:30am-11:30am: Decision 9B 1pm-2pm: Decision 9C 2:30pm – 3:30pm: Decision 2A & 2C (CRIMSI) 4pm-5pm: Decision 2A & 2C (SAVL) 	9am-10am: eGrants
9/20	9/21	9/22	9/23	9/24
9am-10am: Decision 3E	 9am-10am: Decision 8 1pm-2pm: Decision 5 2:30pm-3:30pm: Decision 4 4pm-5pm: Decision 7 			9am-10am: eGrants office hours
				10/1, 10/15, and 10/29

All webinar registration links are available on tea.texas.gov/tclas Recordings and slides will also be posted on tea.texas.gov/tclas

9am-10am: eGrants office hours



Optional eGrants Application Webinars

Webinar	Date/Time	Short Registration Link
Overview Webinar	Friday, 9/17 9– 10 am CT	bit.ly/TCLAS_eGrants_Overview
Office Hours #1	Friday, 9/24 9– 10 am CT	bit.ly/TCLAS_eGrants_OH1
Office Hours #2	Friday, 10/1 9– 10 am CT	bit.ly/TCLAS_eGrants_OH2
Office Hours #3	Friday, 10/15 9– 10 am CT	bit.ly/TCLAS_eGrants_OH3
Office Hours #4	Friday, 10/29 9– 10 am CT	bit.ly/TCLAS_eGrants_OH4

Audience: District staff submitting eGrants application



Digital Access Webinar

HQIM Core & Online Supplement

Dyslexia Tool

College Prep Math and English

Tutoring

TCLAS Digital Access: Decision 2A & 3A: HQIM Core & Online Supplement

Digital Access Webinar

HQIM Core & Online Supplement

Dyslexia Tool

College Prep Math and English

Tutoring

TCLAS Digital Access: Decision 2A & 3A: HQIM Core & Online Supplement

Core Products available for Decision 2a

Subject		Publisher	
Integrated Pre-K	Teaching Strategies for Texas	Teaching Strategies	
Math	EUREKA	Eureka Math (K-5) ^o	
		Carnegie Learning (6-12)	
	TEXAS ELEMENTARY LITERACY PROGRAM	Amplify (K-5 + K-2 Skills) ^o	
English Language Arts and Reading	Amplify ELAR TEXAS	Amplify (6-8)	
		Odell Education (9-12) ⁰	
Spanish Language	TEXAS LECTOESCRITURA EN ESPAÑOL	Amplify (K-5) ^o	
Arts and Reading	K-2 Skills Coming Spri	ng 2022 – Full Year Pilot Not Available	
Science	PhD SCIENCE TERS EDITION	Great Minds PhD Science (K-5) ^o	

Notes: O - Open Educational Resources(OER) available to Texas school districts in perpetuity; supplemental products are not eligible for the 2021-22 CRIMSI pilot, but can be included in combination with core product (ST Math with Eureka Math, Amplify Reading with Amplify K-5 or 6-8)

Next Steps

- Complete <u>registration</u> for digital access for each product
- Vendor will contact district and set-up access directly
 - Use product platform or integrate into district LMS
 - Some products may allow for student rostering

Product Information			Product Attributes	
Subject	Grade	Product	Digital Capability	Associated Add-Ons
Pre-K	Pre-K	Prekindergarten Learning Solution for Texas	Digital + Interactive	Assessment Suite (GOLD)
RLA: Eng	K-5	*Amplify Texas Elementary Literacy Program	Digital+Interactive	Adaptive Online Supplement (Amplify Reading for K-2)
RLA: Span	K-5	Amplify Texas Lectoescritura En Español	Digital+Interactive	none
RLA: Eng	6-8	Amplify ELAR Texas	Digital+Interactive	Adaptive Online Supplement (Amplify Reading for 6-8)
RLA: Eng	9-12	Odell Texas High School Literacy Program	Digitally Hosted	none
Math	K-5	Eureka Math TEKS Edition	Digital+Interactive	Virtual Learning Platform (In Sync); Assessment Suite: (Equip TEKS Edition)
Math	6-8	Carnegie Learning Texas Middle School Math Solution	Digital+Interactive	Adaptive Online Supplement (MATHia)
Math	9-12	Carnegie Learning Texas High School Math Solution	Digital+Interactive	Adaptive Online Supplement (MATHia)
Science	K-5	PhD Science TEKS Edition	Digital	Virtual Learning Platform (In Sync); Assessment Suite





3A: Blended Learning Supplements for Eureka Math TEKS Edition







Direct Registration Links to 2A and 3A Products

- 2a: HQIM Approved Core, Tier 1 Products
 - Pre-K: <u>texashomelearning.org/content-by-subject</u>
 - K 12 RLA: <u>texashomelearning.org/by-subject-rla</u> (including Amplify Reading K-2 and 6-8)
 - K 12 Math: texashomelearning.org/by-subject-math
 - K 5 Science: texashomelearning.org/by-subject-science
- 3a: HQIM Supplemental Blended learning products
 - ST Math and Zearn (coming soon): <u>texashomelearning.org/by-</u> <u>subject-math</u>



Digital Access Walkthrough

Note: If you are viewing this slide deck from tea.texas.gov/tclas you can also watch the recording for a step by step walk through to gain digital access.

> Follow along and register at: bit.ly/Access_2A3A



Digital Access Webinar

HQIM Core & Online Supplement

Dyslexia Tool

College Prep Math and English

Tutoring

TCLAS Digital Access: Decision 3D: Dyslexia Tool


Amplio Dyslexia Intervention Program

The Amplio dyslexia intervention platform provides secure access to digitalized English and Spanish curriculums and resources necessary for dyslexia interventionist to deliver group sessions with individualized, secure workspaces.



Online Secured Video Sessions



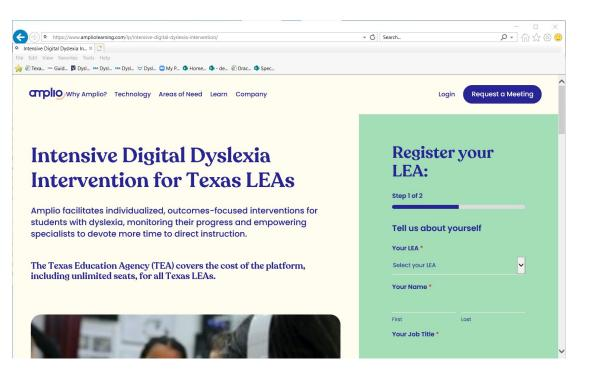


Dyslexia Curricula Group sessions with individualized, secured workspaces



Step 1: Register for Amplio's Digital Dyslexia Intervention

- Go to the Amplio website and register.
 <u>https://www.ampliospeech.com/</u> <u>dyslexia-by-amplio/</u> or bit.ly/Access_3D
- An Amplio representative will be reaching out to you within 24 hours





Step 2: Train your Teachers

- Teachers are required to be trained in the curriculum they will be using and Amplio before using Amplio's Digital Dyslexia Intervention:
 - Esperanza
 - MTA
 - Amplio





Step 2: Train your Teachers

- All MTA and Esperanza trainings will be held **virtually**.
- Teachers in the MTA training will not receive print materials. All curriculum resources will be available digitally on the Amplio platform.
- Teachers in the Esperanza training will receive one training kit, which is mailed directly to the participant. If the teacher does not attend the training the district will be responsible for mailing the kit back to the Valley Speech Language and Learning Center.
- Only teachers serving students with dyslexia using MTA and/or Esperanza on the Amplio platform are eligible to attend these trainings.



Step 2: Train your Teachers

Decision 3D: Teacher Training Commitments

- <u>Amplio</u> a virtual one-hour training
- MTA teacher a virtual training, for teachers not previously trained in MTA, is a 9-day training commitment. Five days occur consecutively during the fall or spring. The remaining 4 days will be scheduled throughout the 2021-2022 school year.
- MTA Certified Academic Language Therapist (CALT) a virtual 3-day training.
- Esperanza a virtual 2-day training.

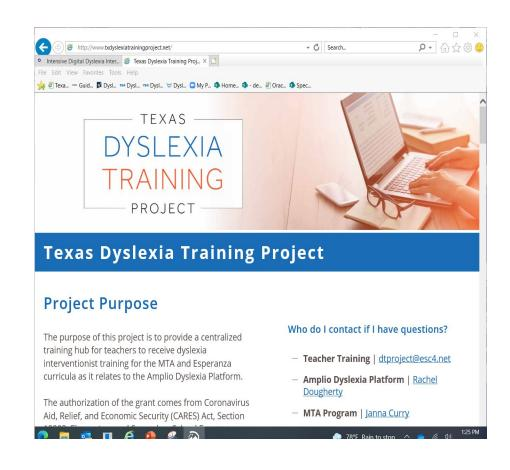


Step 3: Participate in the Texas Dyslexia Training Project

- Send an email to the Texas Dyslexia Training Project to request teacher training at <u>dtproject@esc4.net</u>
 - Note: These trainings are only for teachers not previously trained in MTA and Esperanza
- http://www.txdyslexiatrainingproject.net/
- Attend the following **optional** meetings for more information and questions:

Dyslexia Intervention Platform & Curricula Support Sessions

- •Click on date to open zoom registration link.
- •September 16, 2021 | 4:00 p.m.
- •September 30, 2021 | 4:00 p.m.
- •October 14, 2021 | 4:00 p.m.



Additional Resources

- Amplio Onboarding: <u>rachel.dougherty@ampliospeech.com</u>
- MTA/Esperanza Teacher Training: <u>dtproject@esc4.net</u>
- Esperanza Curriculum Questions: info@valleyspeech.org
- General MTA Curriculum Questions as it relates to Amplio: <u>lisa.plemons@ampliolearning.com</u>
- Dyslexia Technical Assistance: <u>dawn.reeves@tea.texas.gov</u>



Digital Access Walkthrough

Note: If you are viewing this slide deck from tea.texas.gov/tclas you can also watch the recording for a step by step walk through to gain digital access.

> Follow along and register at: bit.ly/Access_3D



Digital Access Webinar

HQIM Core & Online Supplement

Dyslexia Tool

College Prep Math and English

Tutoring

TCLAS Digital Access: Decision 3E: Texas College Bridge

Getting Started w/ Texas College Bridge



- But first:
 - Designate a district point person and sign up for Texas College Bridge at <u>TexasCollegeBridge.org/district</u>
 - FYI New users of Texas College Bridge: Program Staff will need to sign the Participation, Data Sharing, and Requirements agreement



Getting Started w/ Texas College Bridge

District Pre-Implementation checklist

- 1. Add your schools to EdReady
- 2. Create sections
- 3. Create Admin & Teacher Accounts
- 4. Provide Registration Info to Students
- 5. Actively monitor student progress



Step 1: Add Your Schools to EdReady

Sub-steps:

- 1. Click on Manage Accounts from your EdReady Dashboard
- 2. In the Groups menu, select "edit" by your ISD name
- 3. Click on Categories tab and click edit in the school category
- 4. Click on Values tab and create value
- 5. Enter the name of your school in the pop-up window and save.
- 6. Repeat for each high school in your district

Groups Categories		
Settings General Information	Contacts Goals Categories SSO	
dit Categories for Ro	ochester ISD	
	Create new category	
Name Filter	Actions	
Class: Ma	Categories Values	
School		
Graduation Yea	rmation Values	
Class: English Edit cate	egory values for School	
	Create value	
Name F	Groups Categories Values	
No records fo		
	General Information Values	
	Edit category value management	
	Name Adams High School	
	Name Cancel Save	Actior
	Filter	
	No records found.	



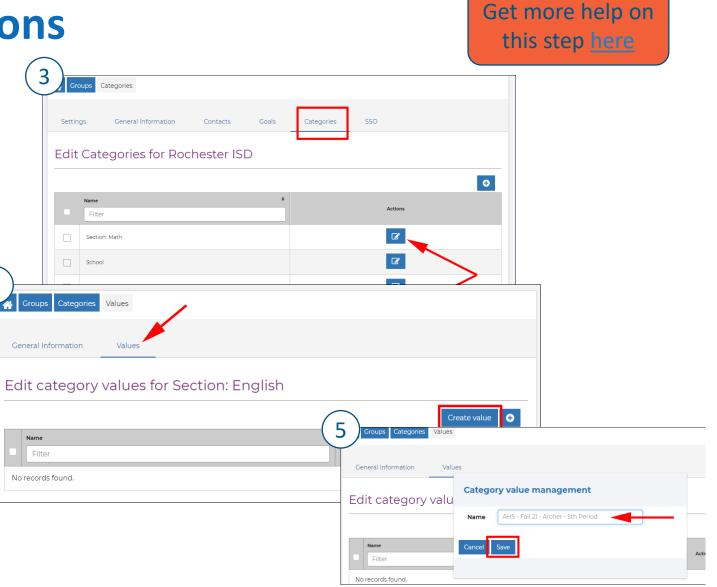
3

Ε

Step 2: Create Your Sections

Sub-steps:

- 1. Click on Manage Accounts from your EdReady Dashboard
- 2. In the Groups menu, select "edit" by your ISD name
- 3. Click on Categories tab and click edit in the Section: Math category or Section: English category
- 4. Click on Values tab and create value
- 5. Enter the name of your school in the pop-up window and save.





4

3

Get more help on this step <u>here</u>

Sub-steps:

- 1. Click on Manage Accounts from your EdReady Dashboard
- 2. In the Groups menu, select "edit" by your ISD name
- 3. Click on Contacts tab
 - 1. You can upload a contacts csv file OR
 - 2. Click Create new Admin button
- 4. Admin will automatically receive an email by the system to setup their account and select a new password.

Groups General Information	
Settings General Information Contacts Goals Categories Custom Fields S	sso
Edit contacts for Rochester ISD	
First Name Last Name	ontacts file
	Actions
Admin Management	
First Name ♀ Last Name ♀ Username ♀ Email ♀ Last Login ♀	Create new admin Croups
Filter Filter Filter MM/dd/yyyy No records found. Image: Constraint of the second secon	Filter
(4) reate New Admin	
Email	tcb.teacher@myschool.edu
First Name	Abigail
Last Name	Spencer



Sub-steps:

Edit Admin Accounts - Roles

- An Admin/Teacher's role will determine their permissions and what they can access in EdReady
- 2. If an Admin/Teacher should only have access to see one subject, you can limit their visibility by editing groups.

Admins	
Groups Admins Students	
dmin Management	
First Name Username Email Last Login Groups Image: Create new admin Filter 1 Name Username Email Create new admin Image: Create new admin	
Abigail	
General Information Permissions Groups Categories	
Edit Permissions for tcb.teacher@myschool.edu	
Admin Type Group admin 🗸	
Role Instructor ~	
2 General Information Permissions Groups Categories Edit Groups for tcb.teacher@myschool.edu	
Add Group Edit admin goals	
Name Actions	
Rochester ISD	

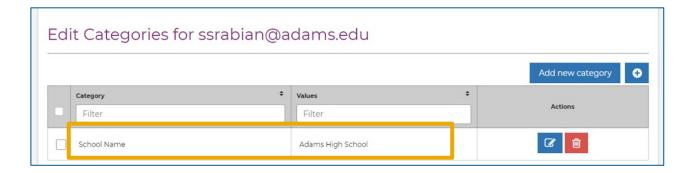


Get more help on this step <u>here</u>

Sub-steps:

Assign and see different user Categories

An Admin User with this category value...



... will have permission to see students with that same value

	Category	÷	Value	\$ Added By	\$ G
Filter	Filter	Filter	Actions		
]	School Name		Adams High School	Student	a
1	Teacher: Math		Ms. Jones	Student	



Sub-steps:

Assign Sections to instructors

 when sections are assigned, the user will only see students who have the same section value applied to their account.

Admins Categories Add	
Assign new category	
Category	Section: Math Graduation Year Section: English
	Cancel Next
	General Information Permissions Groups Categories Edit Categories for school.demo.admin3@edready.org
	Value Create yalue Name AHS - Fail 21 - Jones - 2nd Period No records found. AHS - Fail 21 - Jones - 4th Period AHS - Fail 21 - Jones - 4th Period CHS - Fail 21 - Vince - 3rd Period
	CHS - Fall 21 - Vince - 6th Period



Step 4: Provide Registration Info to Students

The primary coordinator will be sent your custom student URLs based on the course:

- Math only URL
- English only URL
- Both Math and English URL

You can also access them through EdReady.

The <u>Student Registration Guide</u> will walk students through the registration process.

Note: Students must use district specific unique URLs to register

	Admins Students	5				
Groups	Adminis	3				
Group	Management					
		\$	a 10		÷	G
Name Filter			Group ID Filter			Actions
Rochest	er ISD		demo			a
Groups	Goals					
		Contacts	Goals	Categories	SSO	

	Name ÷	¢ Key	Expiration Date	
•	Filter	Filter	MM/dd/yyyy	Actions
•	EdReady English	demo_english_21-22	May 17, 2022	۲
•	EdRaady Math	demo_math_21-22	May 17, 2022	Ø



Optional Texas College Bridge Office Hours

Extended live office hours zoom meetings are available to you:

- September 20 from 11:00 a.m. 1:00 p.m.
- September 23 from 3:00 p.m. 5:00 p.m.
- October 11 from 11:00 a.m. 1:00 p.m.
- October 14 from 3:00 p.m. 5:00 p.m.
- October 19 from 7:30 a.m. 9:30 a.m.
- October 21 from 3:00 p.m. 5:00 p.m.

The link to join is located at <u>https://texascollegebridge.org/district/</u>

Refer to our help center to support your students and staff:

- Student Access Issues: <u>Student Access Issues: Troubleshooting Overview Texas</u> <u>College Bridge (edready.org)</u>
- Staff Access Issues: <u>Troubleshooting Access Issues Texas College Bridge</u> (edready.org)



Pro-Tip: Enable the Following Domains

Important Note: If your schools have **web filters** in place, it is important that the following domains are whitelisted to allow users access to the system and to receive emails (like login credentials).

- @edready.org
- @nroc.org
- @tea.texas.gov
- @commitpartnership.org
- @TexasCollegeBridge.org
- @dallascountypromise.org
- @greenlightlocker.com
- @greenlightpassport.com



Digital Access Walkthrough

Note: If you are viewing this slide deck from tea.texas.gov/tclas you can also watch the recording for a step by step walk through to gain digital access.

> Follow along and register at: bit.ly/Access_3E



Digital Access Webinar

HQIM Core & Online Supplement

Dyslexia Tool

College Prep Math and English

Tutoring

TCLAS Digital Access: Decision 6 Tutoring

Decision 6 Final Award Information



- Due to excess demand and funding constraints, award funding was adjusted to reflect a 1:20 student to tutor ratio with up to \$400,000 per LEA.
- TEA paid approved vendors directly for high-quality instructional materials and training supports so this cost of the VTTC will be covered. LEAs must complete the steps to obtain digital access to these resources as soon as possible by completing the Texas Tutoring Corps Registration Form (reference "Begin Steps to Obtain Digital Access" above for the link to the registration form).
- TEA has covered all costs for high-quality instructional materials, tutoring platform, and training support for LEAs that have selected vendors on the TEA-subsidized provider list of the VTTC. LEAs are required to use the VTTC to access the funds in this decision point.
- LEAs must complete the steps to obtain digital access to these resources as soon as possible. An access link is included in the next steps section of this document and this process will also be covered in the "Digital Access" onboarding webinar



Decision 6 Final Award Information



- Amplify, BookNook and Zearn all provide optional add-ons at cost to LEA's using the licensing. TCLAS Decision 6 funding recipients are not required to purchase the optional services nor are they required to have these optional services to access the TEA paid for licenses and tutor trainings.
- Amplify and BookNook offer virtual tutors as an additional cost to LEA's. LEA's are **not** required to use these providers for staffing.



Decision 6 Assurances



- LEAs agree to adhere to statutory requirements for accelerated instruction.
- LEAs will participate in data collection and reporting to TEA on the efficacy and impact of tutoring programs.
- LEAs agree to cover any additional costs associated with the use of the highquality instructional materials and resources provided through the Vetted Texas Tutor Corps (VTTC).
- LEAs agree to cover any additional costs associated with the use of the VTTC online tutoring platform for in person and remote tutoring sessions
- LEAs agree to cover any additional costs associated with the recruitment and training for tutors trained by TEA approved providers.



Next Steps for These Supports

50% of TCLAS participants have registered for licenses



• TEA has contracted with the following vendors for HQIM Tutoring supports for the Vetted Texas Tutoring Corps:

Math K-8	Reading K-8 Reading K-5 + Inter	Reading K-5 + Intervention	Enrollment
ŻEARN	BookNook	Amplify.	prioritizes TCLAS recipients then additional non- TCLAS LEAs will be enrolled starting next week.

• **To Access:** Complete this form to obtain digital access: <u>Texas Tutoring</u> <u>Corps Registration Form.</u>



Digital Access Walkthrough



Note: If you are viewing this slide deck from tea.texas.gov/tclas you can also watch the recording for a step by step walk through to gain digital access.

> Follow along and register at: bit.ly/Access_6



Digital Access Webinar

HQIM Core & Online Supplement

Dyslexia Tool

College Prep Math and English

Tutoring

Closing and Next Steps

TCLAS Next Steps



What: Complete Award Confirmation Survey and re-commit to program assurances for all awarded supports
When: Due by 11:59 PM CT on September 10th



Complete!



What: Complete Program Onboarding by:

- Attending mandatory support-specific kickoff webinars
- Completing additional onboarding as outlined in pdf attachment to award confirmation survey (also reviewed in this webinar)
 When: September 13th- 21st



What: Complete eGrants Application:

- Complete eGrants Application to receive your Notice of Grant Agreement (NOGA)
- Optional Supports: TCLAS eGrant Calculator Available for LEAs and eGrants Webinar and Office Hours

When: Open Mid-September; Closes October 29th (Processed on first-come, first served basis

FYI - All of this information is detailed in your award confirmation email and the attached PDF!



Thanks!

Send TCLAS-related questions to <u>tclas@tea.texas.gov</u> Send decision-point specific questions to:

- 2A & 3A: <u>melissa.lautenschlager@tea.texas.gov</u>
- **3D:** <u>dawn.reeves@tea.texas.gov</u>
- 3E: <u>tracy.johnson@tea.texas.gov</u>
- 6: <u>colby.self@tea.texas.gov</u>