

Texas Formative
Assessment Resource
(TFAR)

User Interface Update Fall 2023



The following sections provide an overview of some to the new TFAR User Interface enhancements



Sections

- 1. New User Interface
- 2. Removal of TFAR Column in TIDE
- 3. New Test Templates
- 4. Miscellaneous updates and reminders

Navigate through the slides for details of these new enhancements

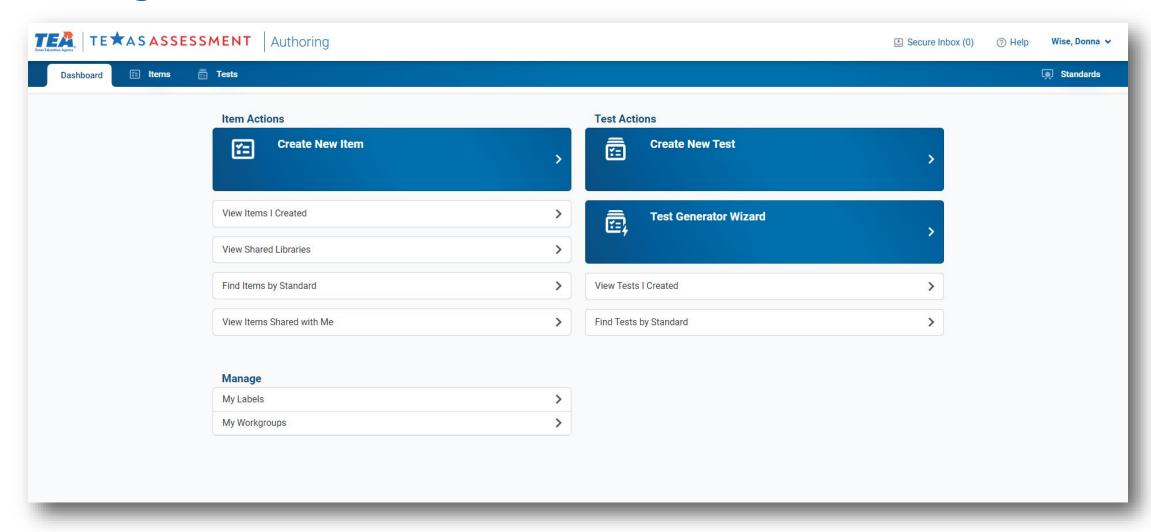
Contact the Student Assessment Help Desk if you have questions about this update.





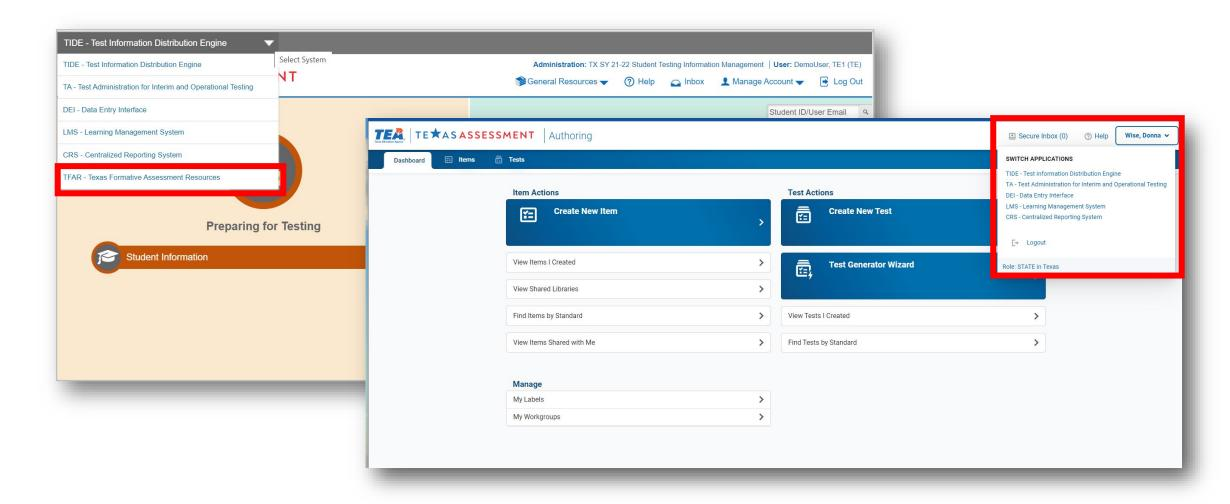
Section 1: New User Interface

TFAR's new homepage streamlines the process of creating and sharing items and tests



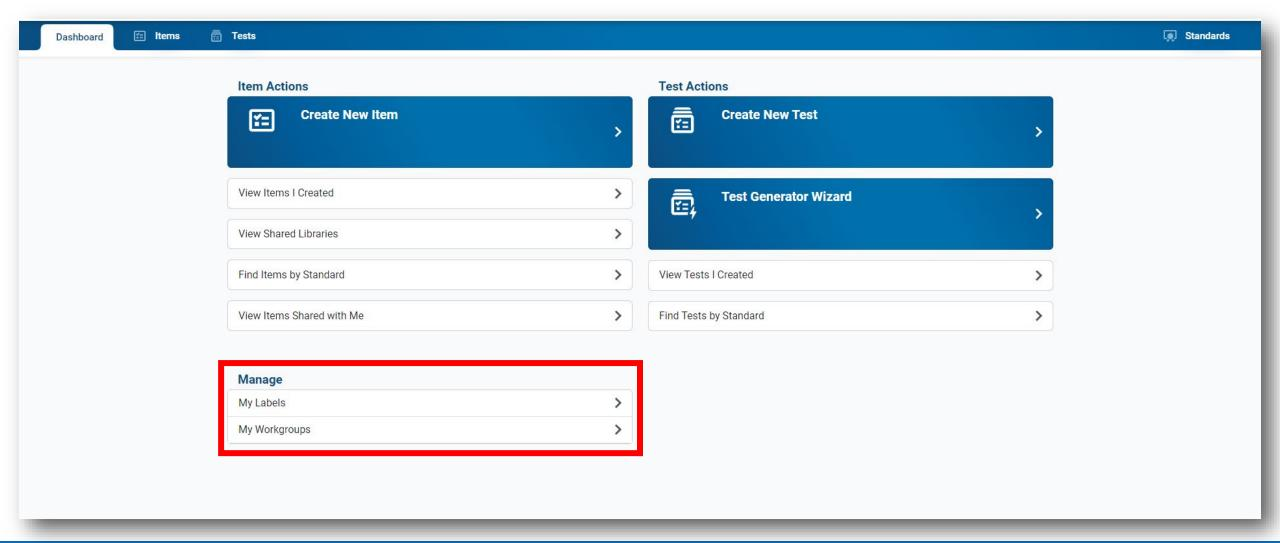


The Cambium 'system switcher' in TFAR is now embedded in the dropdown menu under your name



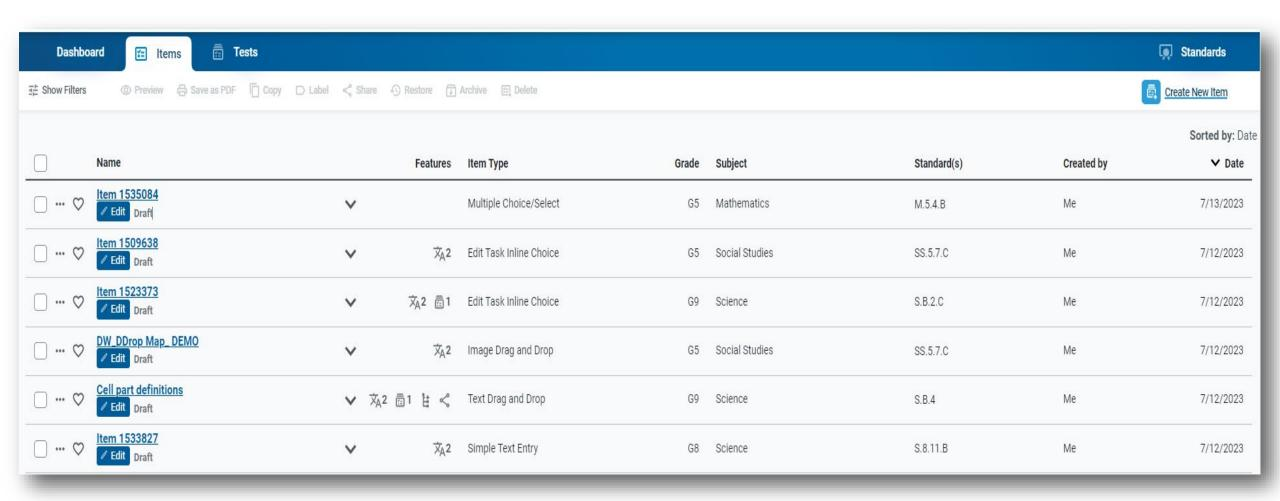


Workgroup and Label management is now located on the dashboard



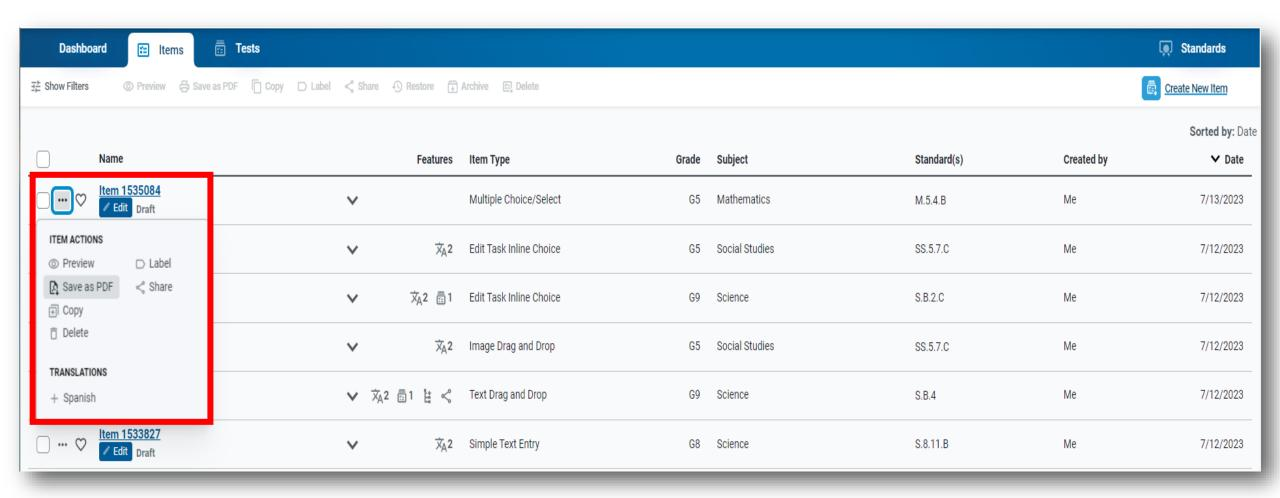


Item and test tab has easier access to detailed item information





The ellipsis (...) symbol left of the item and test name opens a menu of actions

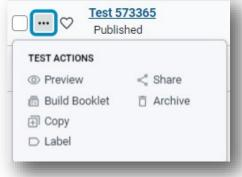




Sharing is also found within the Item and Test Actions menu

Created items and tests can be shared by selecting the name and then the dropdown

menu on the left of the screen.





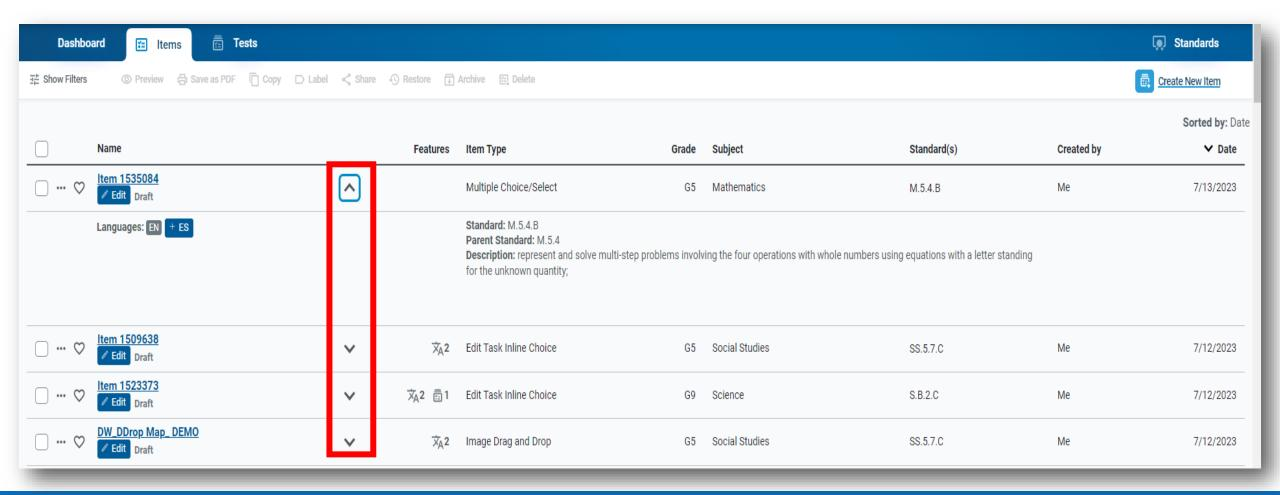
Sharing capabilities are dependent on your user role in TIDE. Workgroups expand

your sharing beyond your campus.

Roles in this column can share with Roles in this row	TE	стс	DTC/DTC/ DCU	RCU/ERS	Workgroup	Institution, i.e., District/ Campus
TE	1	1	Only via workgroup	Only via workgroup	1	Only via workgroup
стс	1	1	Only via workgroup	Only via workgroup	1	Only via workgroup
DTC/DTA/ DCU	4	1	1	Only via workgroup	1	4
RCU/ERS	1	√	√	1	√	1

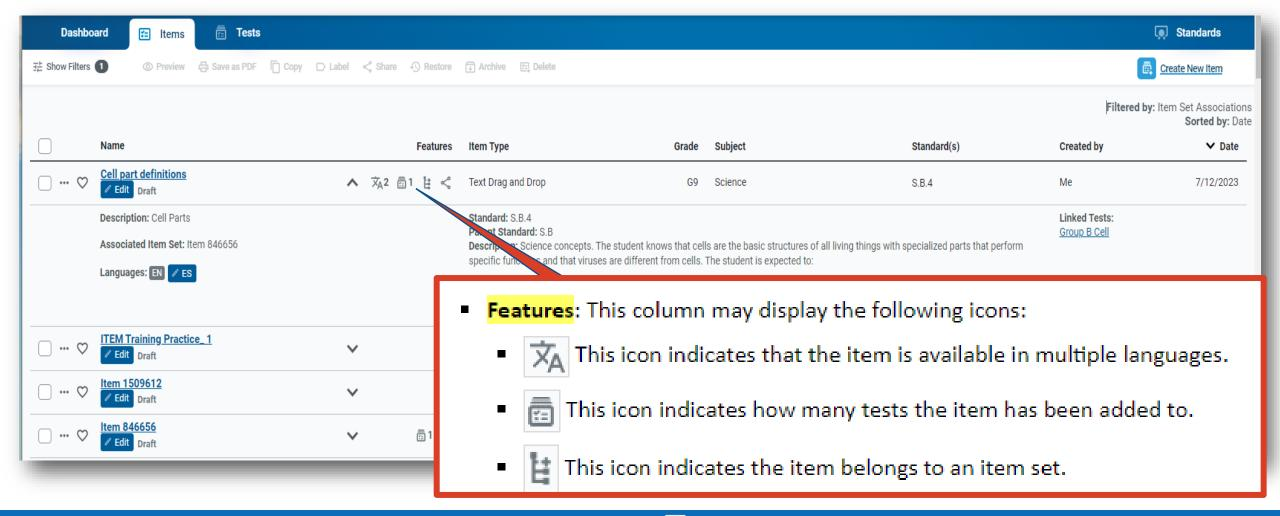


The icon to the right of the name provides easy access to detailed item or test information



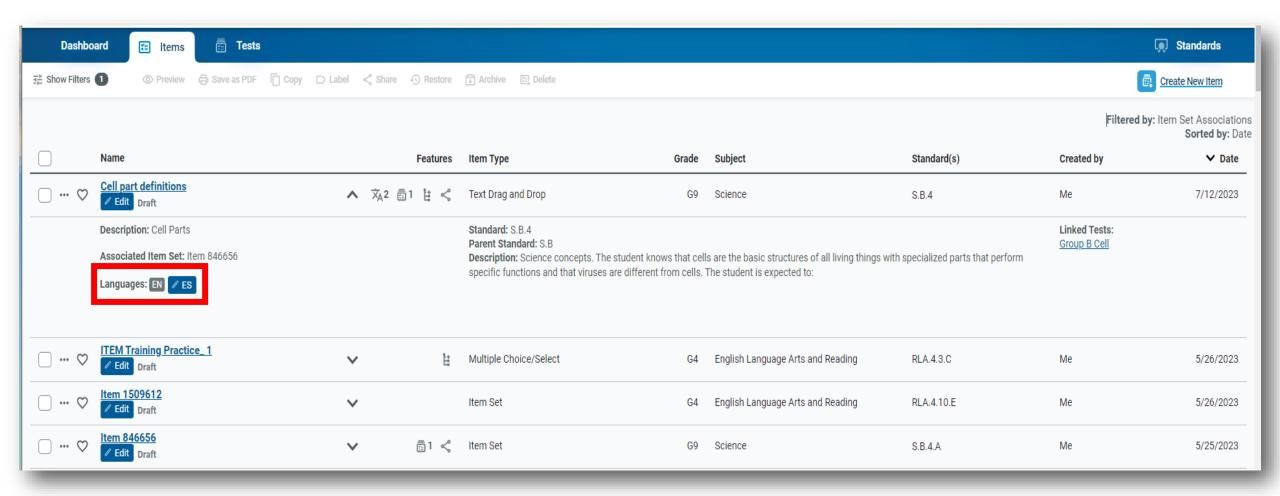


Stimulus items are now labeled as 'Item Sets' and identified by the icons in the Features column





Spanish translation can be accessed and edited through the item actions or under item properties

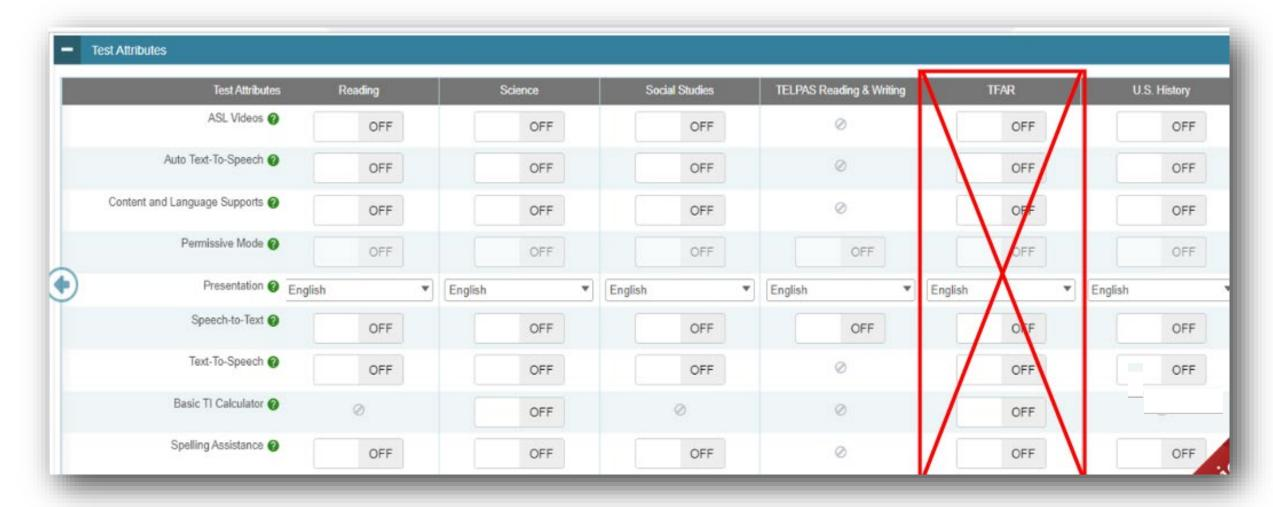






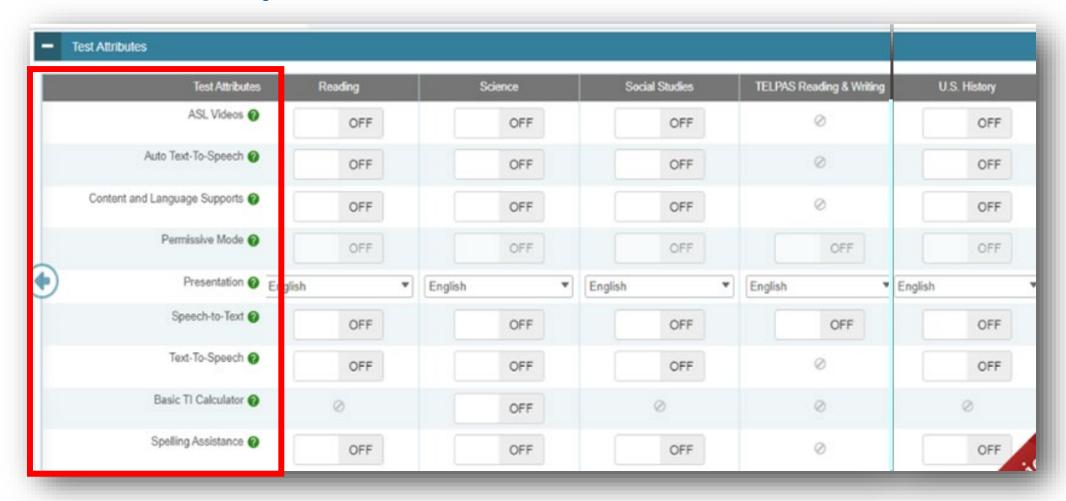
Section 2: Removal of TFAR Column in TIDE

The addition of TDS Student View templates no longer requires a separate TFAR Test Attributes column in TIDE





The new content specific templates selected in the TDS Student View menu will pull student Test Attributes in TIDE

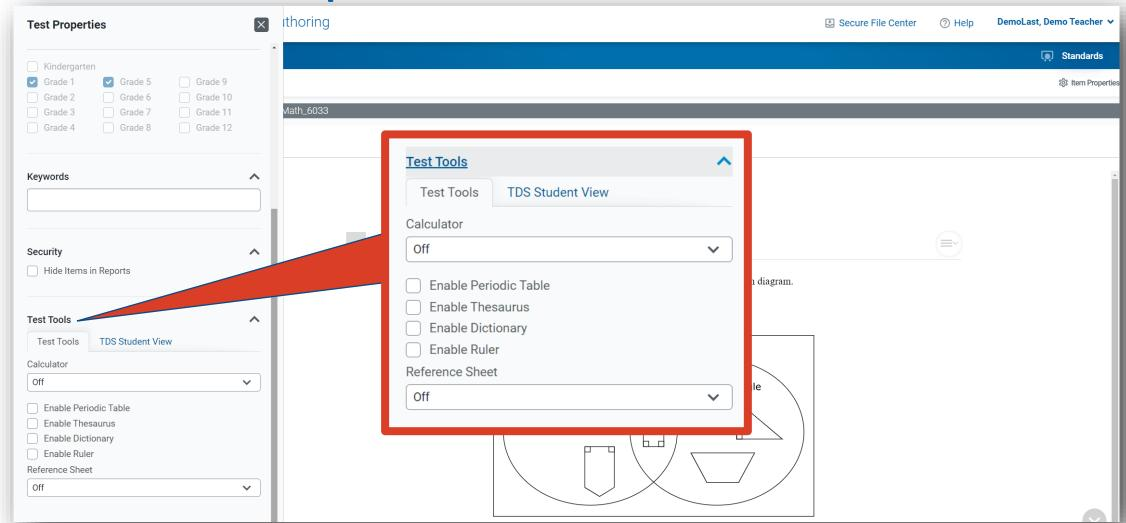






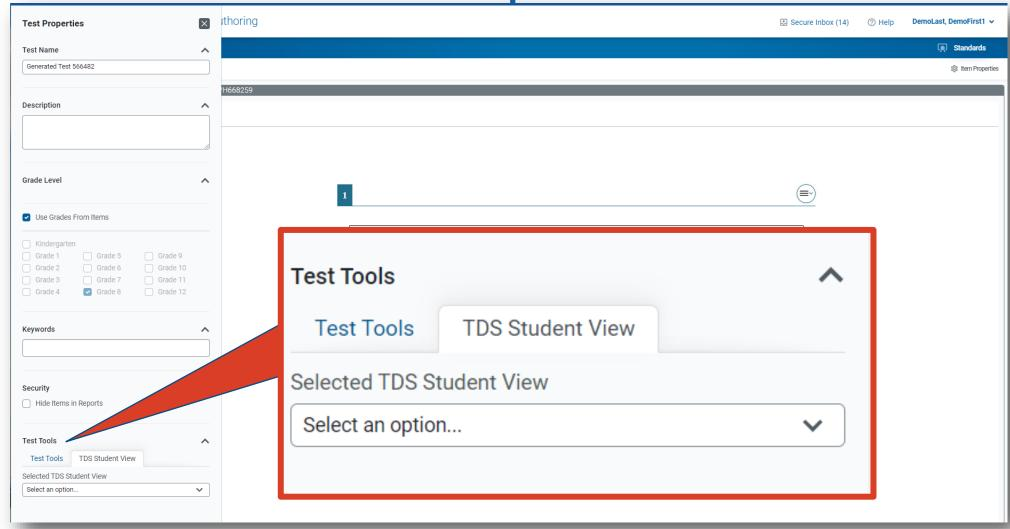
Section 3: New Test Templates

The Test Tools tab under Test Properties allows users to enable resources and specific test tools available to all students





The TDS Student View templates connects the test to the TIDE accommodation attributes and specific STAAR functionalities





When selecting a STAAR template, students will receive TIDE designated accommodations and STAAR functionality

ithoring **Test Properties** Secure Fil Grade Level \wedge 1ath_6033 Use Grades From Items Kindergarten Grade 5 Grade 9 Grade 10 **STAAR** Grade 11 **Subject** Grade 12 **Functionalities Specific** 8 Hour Pause The diagram shows how Stella organized some shapes in a Venn diagram. **Templates** Keywords Which shapes are **NOT** placed correctly? Skip question Select TWO correct answers. connects to **TIDE** attribute Polygons column Security Shapes with at Quadrilaterals Select an option least 1 right angle **EOC Biology** EOC English_I EOC English_II Universal_Math Universal_Reading Universal_Science Universal_SocialStudies EOC US_History Select an option...

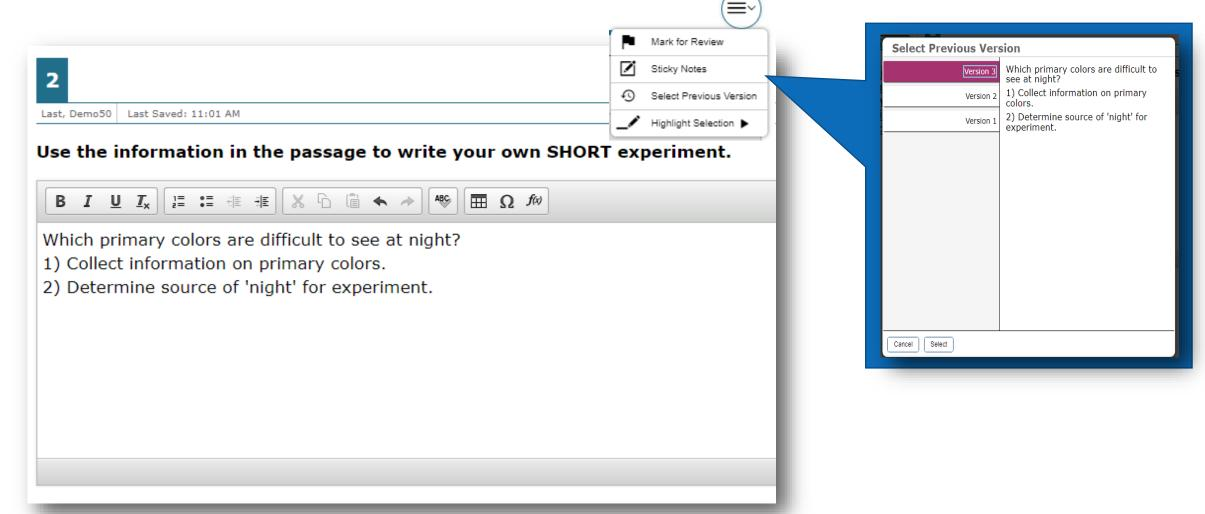


The student experience within TFAR is determined by the user's selection in Test Properties and the item source

	Test Tools Tab	TDS View Tab	
Pause Rule	20-Minute Pause	8-Hour Pause	
TIDE Accommodations	TTS and Auto TTS for Teacher Authored tests (Computer will read everything including stimulus)	Students' TIDE accommodations with STAAR Released items only (TTS, Auto TTS, CLS, STT, Co-writer, ASL)	
Reference Sheets, Calculator, Ruler	Manually Selected	Manually Selected	
ECR/SCR Text Box and Version Control	No set size	1750 characters / Version Saving	
Dictionary, Thesaurus, Periodic Table	Manually Selected	Manually Selected	
Highlighter, Line Reader, Zoom, Flag, Note Pad, Stickie Notes, Graphing Overlay	Available	Available	



New STAAR ECR/SCR edit tool on Released Tests provides easy access to edits by saving 'versions' during typing





Remember some test properties require tools and references that are grade or content specific

	Tool/Reference Materials		
Ruler	Grades 3-7 only		
Graph/Draw Overlay Tool	Math, Science and Social Studies		
Punnett Square	Biology EOC WITH Content Language Supports in TIDE		
Periodic table	Grade 8		
Writing Checklist	Eng I and II EOC WITH Content Language Supports in TIDE		



Available supports in TFAR differ slightly between Authored and Released STAAR items when using a template

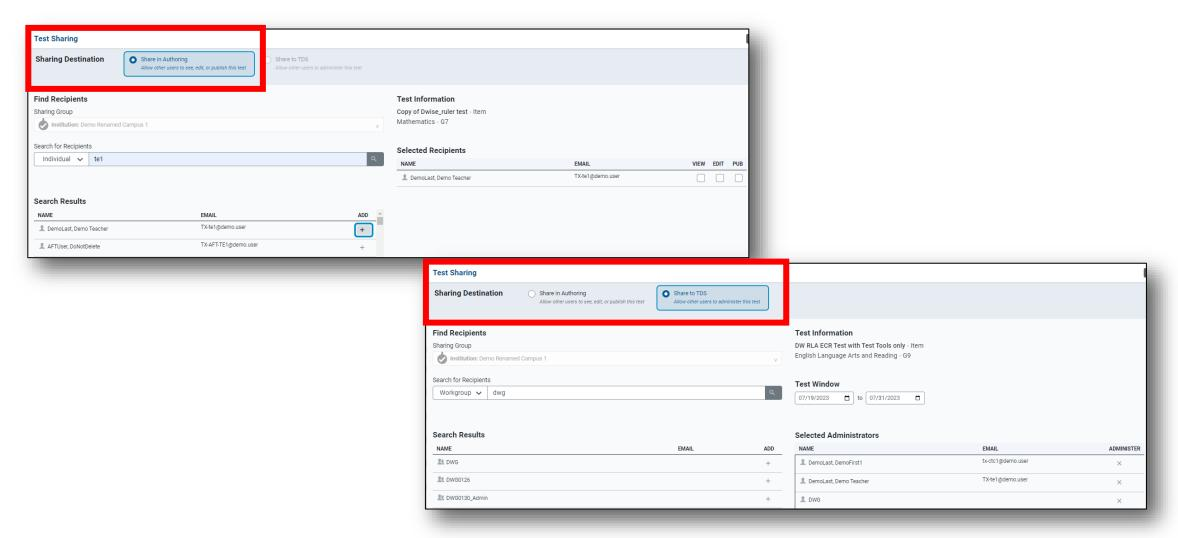
Embedded Supports	User- Authored Items	Released STAAR Items & Other TEA items
Text-to-Speech	X*1	X*
Auto Text-to-Speech	X*1	X *
Speech to Text		X*
Content & Language Supports		X*
ASL		X*
ECR/SCR Cowriter	X	X*
Permissive Mode		X*

*These supports must be set in TIDE for eligible students

¹ reads everything



Sharing items or tests with other users now requires users to select final destination





When sharing, end user permissions depends on which TFAR sharing method is used

End User Conditions to Consider	Share to TDS	Share to Authoring
IDENTICAL test is given to all students	\checkmark	No
SCORES are aggregated together in CRS across ALL test administrations	√	No
Test appears in TDS ONLY	√	No
Share BOTH tests and items	No	√
Shared test/item appears in TFAR (View, Edit, Publish, Copy, or Label depending upon permissions granted)	No	√
Distribute Draft or Published content (View, Edit, or Publish depending on permission granted)	No	√





Section 4: Miscellaneous updates and reminders

TFAR continues to have a detailed and updated searchable online help within the platform

If you are not sure how to do something, just click the Help in the upper right corner or the More Info Double button available in multiple places within the TFAR platform.

The help content you see will be contextualized based upon your needs on the page. Once in the help system, you can search for additional tips.



Self-paced teacher training available on the Learning Management System (LMS) found on Texasassessment.gov

The courses include a general overview of the platform and specific tasks to create formative assessment items and tests.

Completing these courses will increase user knowledge and confidence with the platform. It will make the time you spend on TFAR much more effective and enjoyable.







If you need additional assistance with TFAR, please contact the helpdesk

CONTACT INFORMATION

TEA HELPDESK

https://helpdesk.tea.texas.gov

CAI HELPDESK

<u>TexasTestingSupport@cambiumassessment.com</u>

Donna Wise Office Hours https://bit.ly/4365vSa

