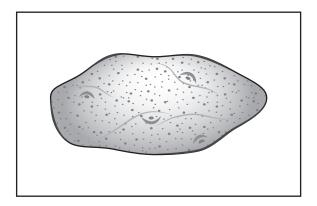



READING Grade 4


2015 Released Test Questions

Copyright © 2015, Texas Education Agency. All rights reserved. Reproduction of all or portions of this work is prohibited without express written permission from the Texas Education Agency.





Potatoes are sliced to make potato chips.

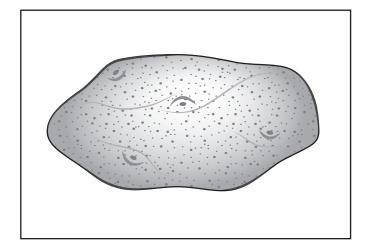


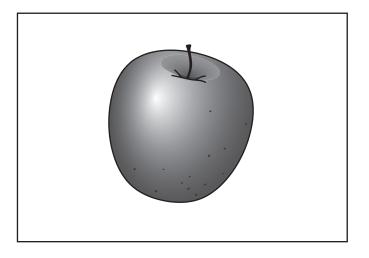
How to Make Potato Chips



2. Cut the into very thin slices.

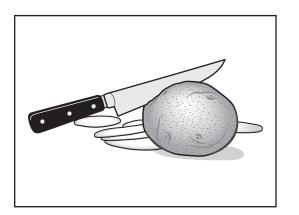
3. Spray grease on a flat pan.

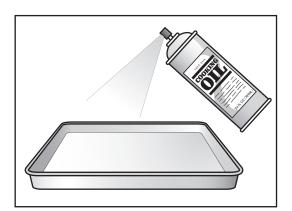






- 1. Wash 3
- 2. Cut the into very thin slices.
- 3. Spray grease on a flat pan.
- 4. Place sliced potatoes on the greased flat pan.










How to Make Potato Chips

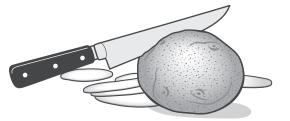
1. Wash 3 potatoes.

2. Cut the potatoes into very thin slices.

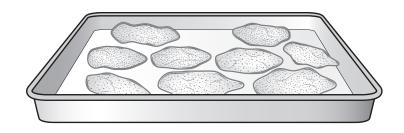
3. Grease a flat pan.








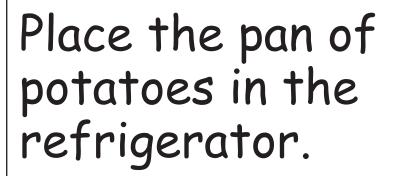
 Place the sliced potatoes on the greased flat pan.

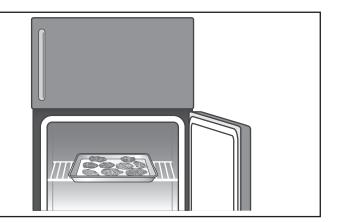


5.

6. Sprinkle salt on the warm potatoes.









Bake at 425° for 30 minutes.