

WRITING Grade 4

2015 Released Test Questions

TEST ADMINISTRATOR INSTRUCTIONS

Copyright © 2015, Texas Education Agency. All rights reserved. Reproduction of all or portions of this work is prohibited without express written permission from the Texas Education Agency.

Question 1

Grade	4	Subject Writing		Question	1			
Reporting Category 2		Revision: The student will demonstrate an ability to revise a variety of written texts.						
Knowledge and Skill Statement 4.15		Students use elements of the writing process (planning, drafting, revising, editing, and publishing) to compose text. (Readiness)						
Essence Statem	ent	Revises text to clarify and improve meaning.						
Prerequisite Sk	ill	revise drafts by adding details or sentences (K)						

Question 2

Grade	4	Subject Writing		Question	2			
Reporting Category 2		Revision: The student will demonstrate an ability to revise a variety of written texts.						
Knowledge and Skill Statement 4.15		Students use elements of the writing process (planning, drafting, revising, editing, and publishing) to compose text. (Readiness)						
Essence Statem	ent	Revises text to clarify and improve meaning.						
Prerequisite Sk	ill	revise drafts by adding details or sentences (K)						

Question 3

Grade	4	Subject	Writing	Question	3			
Reporting Category 2		Revision: The student will demonstrate an ability to revise a variety of written texts.						
Knowledge and Skill Statement 4.15		Students use elements of the writing process (planning, drafting, revising, editing, and publishing) to compose text. (Readiness)						
Essence Statem	ent	Revises text to clarify and improve meaning.						
Prerequisite Skillrevise drafts by adding or deleting a word, phrase,				or sentence (1)				

Question 4

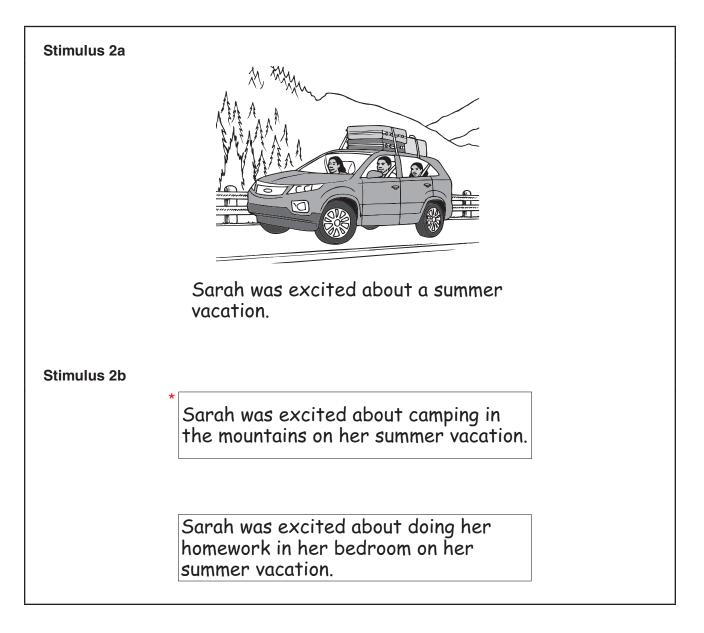
Grade	4	Subject Writing		Question	4			
Reporting Category 2		Revision: The student will demonstrate an ability to revise a variety of written texts.						
Knowledge and Skill Statement 4.15		Students use elements of the writing process (planning, drafting, revising, editing, and publishing) to compose text. (Readiness)						
Essence Statem	ent	Revises text to clarify and improve meaning.						
Prerequisite Sk	ill	revise drafts by adding or deleting words, phrases, or sentences (2)						

- Present Stimulus 1.
- *Direct* the student to the first sentence. *Communicate:* Sarah was excited. This sentence does not tell why Sarah was excited.
- *Direct* the student to the second sentence. *Communicate:* **Sarah was excited about a summer vacation.**
- Communicate: Find the sentence that tells why Sarah was excited.



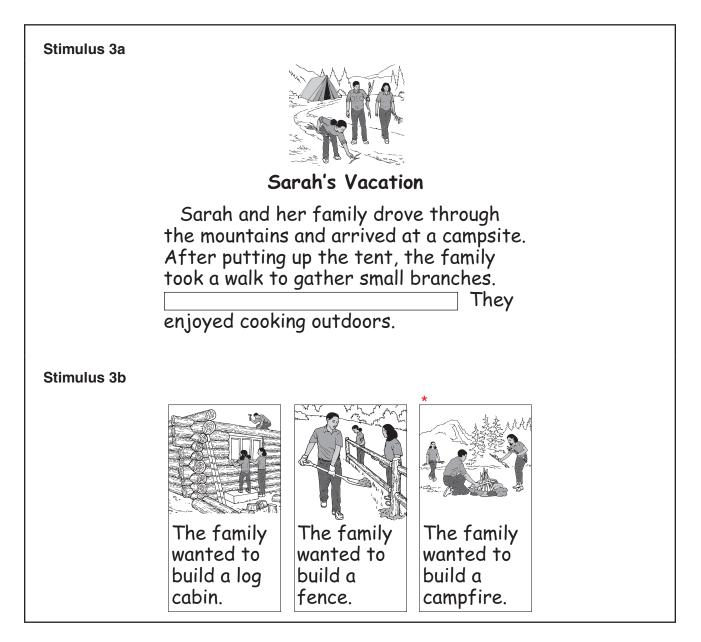
Scoring Instructions				
Student Action		Test Administrator Action		
If the student finds "Sarah was excited about a summer vacation,"		mark A for question 1 and move to question 2.		
If the student does not find "Sarah was excited about a summer vacation,"		 remove the stimulus; wait at least five seconds; and replicate the initial presentation instructions. 		
After the five-second wait time, if the student finds "Sarah was excited about a summer vacation,"		mark B for question 1 and move to question 2.		
After the five-second wait time, if the student does not find "Sarah was excited about a summer vacation,"		mark C for question 1 and move to question 2.		

- Present Stimulus 2a and 2b.
- *Direct* the student to Stimulus 2a. *Communicate:* Sarah was excited about a summer vacation. This sentence can be revised to tell even more about Sarah's vacation.
- Direct the student to each answer choice in Stimulus 2b. Communicate the text in each answer choice.
- Communicate: Find the revised sentence that tells even more about Sarah's summer vacation.



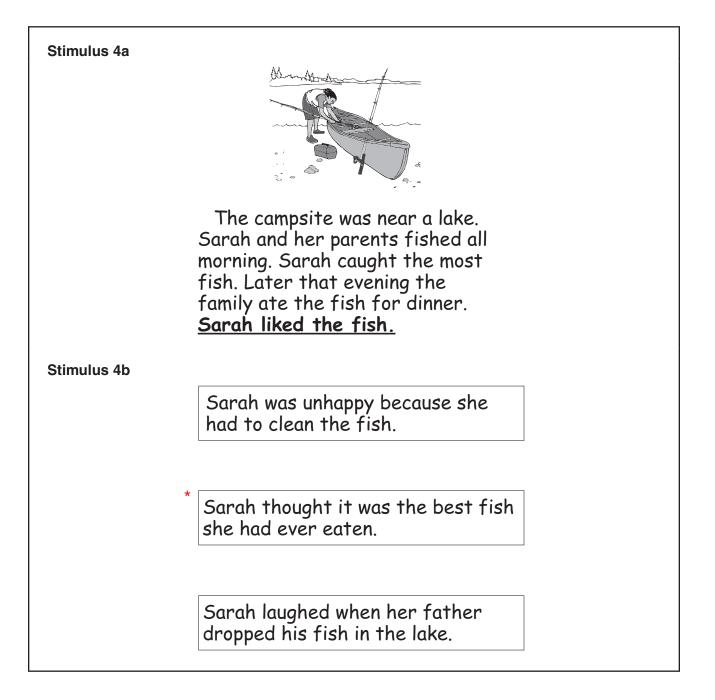
Scoring Instructions					
Student Action		Test Administrator Action			
If the student finds "Sarah was excited about camping in the mountains on her summer vacation,"	-	mark A for question 2 and move to question 3.			
If the student does not find "Sarah was excited about camping in the mountains on her summer vacation,"	•	 model the desired student action by finding and reading the sentence "Sarah was excited about camping in the mountains on her summer vacation" in Stimulus 2b and <i>communicate</i> "This sentence tells more about what Sarah did on her summer vacation"; and replicate the initial presentation instructions. 			
After teacher modeling, if the student finds "Sarah was excited about camping in the mountains on her summer vacation,"	-	mark B for question 2 and move to question 3.			
After teacher modeling, if the student does not find "Sarah was excited about camping in the mountains on her summer vacation,"	-	mark C for question 2 and move to question 3.			

- Present Stimulus 3a and 3b.
- Direct the student to Stimulus 3a. Communicate the title and text.
- *Direct* the student to the empty box. *Communicate:* **A sentence can be added here to provide more details.**
- Direct the student to each answer choice in Stimulus 3b. Communicate the text in each answer choice.
- Communicate: Find the sentence that can be added to tell why the family was gathering branches.



Scoring Instructions					
Student Action		Test Administrator Action			
If the student finds "The family wanted to build a campfire" in Stimulus 3b,		mark A for question 3 and move to question 4.			
If the student does not find "The family wanted to build a campfire" in Stimulus 3b,		provide one of these allowable teacher assists to the student:			
		 Have the student identify activities that people do when camping. OR Read the paragraph, inserting each answer choice into the empty box. OR Highlight the sentences before and after the empty box. 			
		Replicate the initial presentation instructions.			
After the selected teacher assistance, if the student finds "The family wanted to build a campfire" in Stimulus 3b,		mark B for question 3 and move to question 4.			
After the selected teacher assistance, if the student does not find "The family wanted to build a campfire" in Stimulus 3b,	-	mark C for question 3 and move to question 4.			

- Present Stimulus 4a and 4b. Communicate: Here is more of the story "Sarah's Vacation."
- Direct the student to Stimulus 4a. Communicate the text.
- *Direct* the student to the underlined sentence. *Communicate:* **The underlined sentence can be revised to give more information about the end of the story.**
- Direct the student to each answer choice in Stimulus 4b. Communicate the text in each answer choice.
- Communicate: Find the revised sentence that gives more information about the end of the story.



Scoring Instructions				
Student Action		Test Administrator Action		
If the student finds "Sarah thought it was the best fish she had ever eaten" in Stimulus 4b,	-	mark A for question 4.		
If the student does not find "Sarah thought it was the best fish she had ever eaten" in Stimulus 4b,	-	replicate the initial presentation instructions.		
After the teacher repeats the instructions, if the student finds "Sarah thought it was the best fish she had ever eaten" in Stimulus 4b,	-	mark B for question 4.		
After the teacher repeats the instructions, if the student does not find "Sarah thought it was the best fish she had ever eaten" in Stimulus 4b,		mark C for question 4.		