60x30TX Progress

April 25, 2018



Texas Higher Education Coordinating Board

Raymund A. Paredes, Ph.D.

Commissioner of Higher Education



The Four 60x30TX Goals

By 2030:



THE OVERARCHING GOAL: 60x30 EDUCATED POPULATION

At least 60 percent of Texans ages 25-34 will have a certificate or degree.

Supports the economic future of the state



THE SECOND GOAL: COMPLETION

At least 550,000 students in 2030 will complete a certificate, associate, bachelor's, or master's from an institution of higher education in Texas.

Requires large increases among targeted groups



THE THIRD GOAL: MARKETABLE SKILLS

All graduates from Texas public institutions of higher education will have completed programs with identified marketable skills.

Emphasizes the value of higher education in the workforce



THE FOURTH GOAL: STUDENT DEBT

Undergraduate student loan debt will not exceed 60 percent of first-year wages for graduates of Texas public institutions.

Helps students graduate with manageable debt





Texas young adults ages 25-34 are 27th in the world





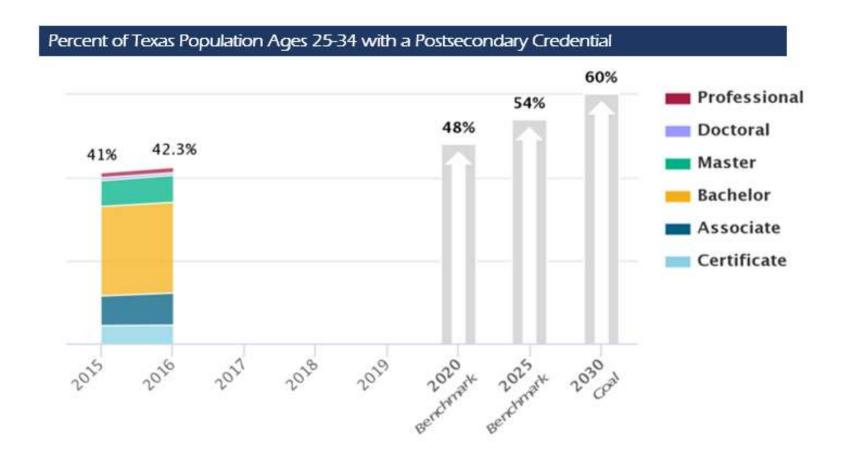
Texas attainment levels have stayed relatively steady, but in a global economy, staying steady = falling behind





EDUCATED POPULATION

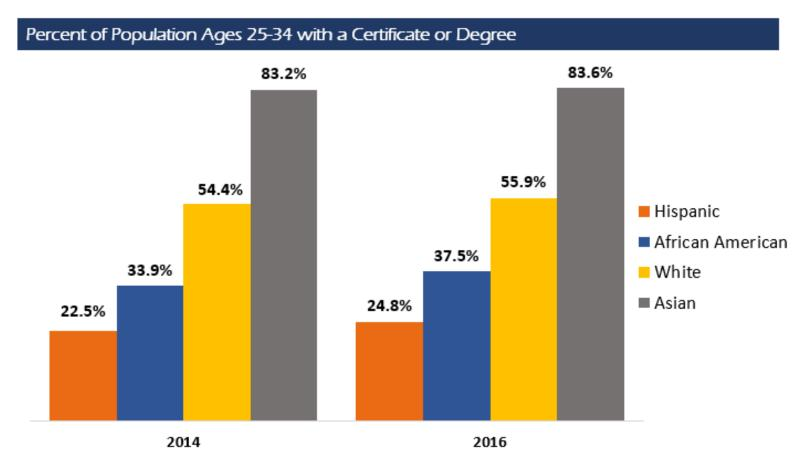
Goal: By 2030, at least 60% of Texans ages 25-34 will have a certificate or degree







There are substantial attainment gaps across major demographic groups







COMPLETION

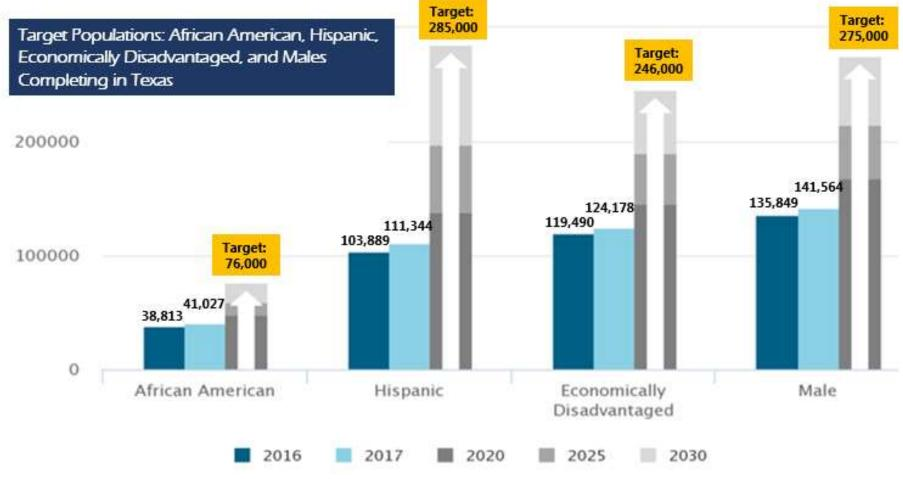
Goal: At least 550,000 students in 2030 will complete a certificate, associate, bachelor's, or master's from an institution of higher education in Texas







Achieving targets for **specific student groups is central** to meeting the completion goal







The 60x30TX completion goal includes a **target of increasing the percentage of Texas public high school graduates** enrolling directly into Texas higher education

Percentage of high school students enrolling directly into higher education

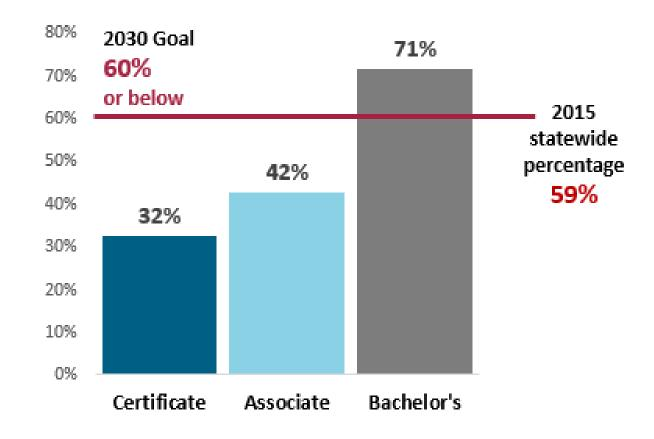
Baseline Year	Recent Tre	Target		
2014	2015	2016	2030	
54%	53%	52%	65%	





STUDENT DEBT

Goal: Undergraduate student loan debt will not exceed 60% of first-year wages for graduates of Texas public institutions







The debt goal has two targets to help maintain undergraduate student loan debt at or below 60% of first-year wages

Target: Limit debt to no more than half of all students who earn an undergraduate degree

or certificate

Status: 47% of undergraduates completed with debt in 2017

Target: Decrease the excess semester credit hours that students attempt in completing an

associate or bachelor's degree

Status: 2 SCH drop in average SCH to Bachelor's degrees at public universities

FY 2015 – 139 SCH FY 2017 – 137 SCH

Est. Annual Tuition & Fees Savings: \$61.2M

2 SCH drop in average SCH to Associate degrees at public two-year institutions

FY 2015 – 88 SCH FY 2017 – 86 SCH

Est. Annual Tuition & Fees Savings: \$16.3M



60x30TX regional targets promote regional mobilization and strategy development

- Regions and institutions differ in many ways.
 Institutional actions and outcomes are embedded in regional context.
- THECB has identified regional targets in three areas:
 - √ 60x30 Educated Population Goal
 - ✓ Completion Goal of 550,000 certificates, associate, bachelor's, and master's degrees
 - √ 65% High school-to-higher education direct enrollment
- Regions are convening locally to identify "best bet" strategies by August 2018





Promising Policies and Programs

- ✓ Innovative Educational Initiatives
 - Texas Affordable Baccalaureate
 - GradTX
 - Corequisite delivery of developmental education
- **✓** Efforts to improve timely completion
 - Funding on student outcomes
 - Texas Pathways Project
 - Block scheduling
- **✓** Online education programs
- **✓** Professional development



Texas is already seeing progress on 60x30TX metrics

Goal	Target	2016	2017	One-Year Improvement (pc = point change)	Annual % Increase Needed	2020 Benchmark	2030 Goal/Target
60x30	60x30 (Educated Population)	41.0%	42.3%	1.3% pc	1.3%	48%	60%
Completion	Overall	321,410	333,920	3.9%	3.9%	376,000	550,000
	Hispanic	103,889	111,344	7.2%	7.5%	138,000	285,000
	African American	38,813	41,027	5.7%	4.5%	48,000	76,000
	Male	135,849	141,564	4.2%	5.2%	168,000	275,000
	Economically Disadvantaged	119,490	124,178	3.9%	5.3%	146,000	246,000
	TX High School Graduates Enrolling in TX Higher Education	51.9%	Available May 2018		.7%	58%	65%
Marketable Skills	Working or Enrolled Within One Year	78.8%	78.4%	-0.40% pc		80%	80%
Student Debt	Student Loan Debt to First Year Wage Percentage	60%	59%	-1% pc		60%	60%
	Excess SCH Attempted*	19	18	-1 SCH		12	3
	Percent of Undergraduates Completing with Debt	48.2%	47.2%	-1% pc		50%	50%

