

Texas Labor Market Information to Guide Your Program Development CCRSM Leadership Summit June 18, 2019

Steve Smith, Project Manager, College, Career, and Military Preparation





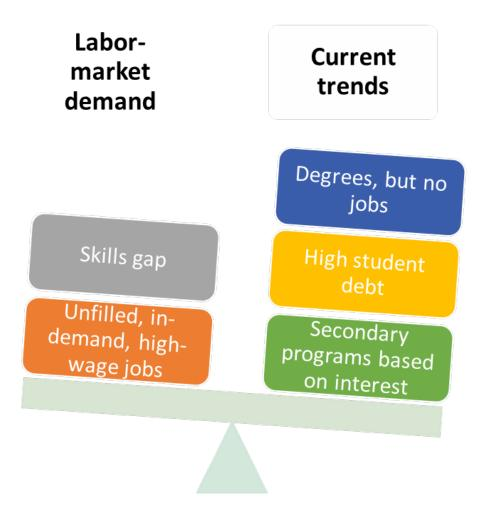
• Learn

- Why are LMI data important?
- Which LMI data are available?
- Which LMI data are important?
- Where do we find LMI data?
- Discover who benefits from LMI data connected to education programming?
- Prepare LMI Analysis for your School Board



Labor Market Information (LMI) Data





Discussion: What's The Benefit of Aligning Educational Programming to In-demand Jobs?





Occupation Title and Code





SOC Codes

- Hierarchical structure
- Occupation grouping
- Don't need to memorize them!

Nuances

- Supervisors and other related careers do not fall under the same structure
- You will need to experiment with searches to find the best groupings

Example

- Law Enforcement
 - "Police" brings in supervisors





SOC Codes

- Hierarchical structure
- Occupation grouping
- Don't need to memorize them!

Nuances

- Other related careers do not fall under the same structure
- Example: Nurses
- Searching for "Nur" brings in all nursing occupations



MCI Wages by WDA Wages by MSA Employment Projections About

2016 - 2026 Employment Projections

Select a Region:

Texas (all regions)



*Click any SOC code below to view wage detail for that occupation.

SOC	SOC Title
<u>25-1072</u>	Nursing Instructors and Teachers, Postsecondary
<u>29-1141</u>	Registered Nurses
<u>29-1151</u>	Nurse Anesthetists
<u>29-1171</u>	Nurse Practitioners
<u>29-2061</u>	Licensed Practical and Licensed Vocational Nurses
<u>31-1014</u>	Nursing Assistants










Texas Statewide Data	Texas Regional Data	Federal Data
Texas Workforce Commission	Texas Workforce Commission	O-Net
 Statewide LMI data Regional LMI data 	 Targeted Occupations Local networking with employers 	 Occupation look- up Occupational information

TEAR Local Workforce Development Boards (LWDBs)

A few notes about LWDBs

- Each provides a list of "targeted" and "in-demand" occupations on their website
- Each develops their lists using different variables
- "Targeted" occupations come on and off of lists
 - Each "Targeted" occupation must have a region training provider
 - Growth and demand can change



TEAR LMI Data Projection Caveats and Local Wisdom

- Lagging data
- 10-year projection data do not reflect recent job announcements
- Some job count masking by TWC due to contracts
- Imperfect information
 - Projections
 - Structure causes some data mis-placement from a logical standpoint

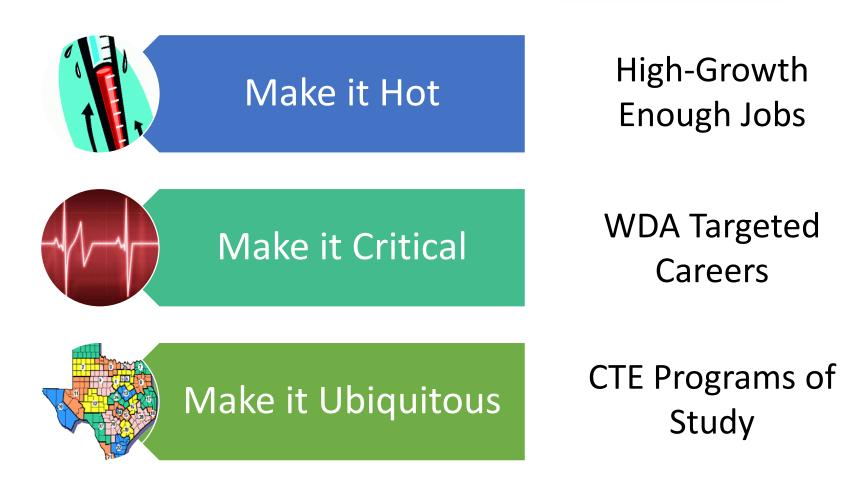
Amazon: 800 more jobs coming to Austin

Texas Instruments to Open \$3.1B Manufacturing Facility in Metro Dallas, Create 500 Jobs

Midland and Odessa continue to dominate the Texas – and the national – economy, fueled by the region's oil and gas activity.

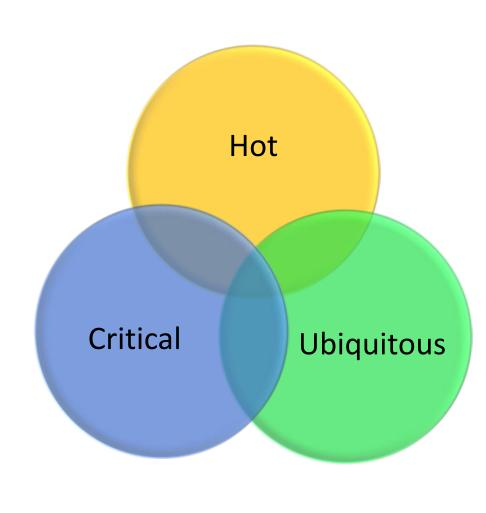
> Houston unemployment rate lowest in more than a decade, economy adds 9,700 jobs





Taken From "When Passion Meets Preparation," R.C Froeschle Consulting

What Occupations are we Looking For?





This Photo by Unknown Author is licensed under CC BY-SA-NC



Photo Courtesy of El Paso ISD



Photo Courtesy of U.S. Department of Defense









ONET ONLI LOOK-UP SOC Code and Title

• ••NET OnLi Look-up Educational Requirements



Look-up Salary, Growth, Annual Openings



Find Current Information – Local Wisdom



Compare to State and Region



Make a Case for a Program









Texas	LWDBs	Nation
Texas Workforce Commission	Texas Workforce Commission	O-Net
<u>https://texaswages.</u> <u>com/</u>	<u>https://twc.texas.go</u> <u>v/partners/workforc</u> <u>e-development-</u> <u>boards-websites</u>	<u>https://www.oneto</u> <u>nline.org/</u>



We Propose Offering a Program in [Field of Study Here]

Occupation 1 Occupation 2

Occupation 3



Level	Median Salary	2026 Jobs	Growth %	Annual Openings	CER
State	\$		%		
Region	\$		%		
Title SOC	\$		%		
Aligned to LMI Data?	Yes/No				
Targeted Occupation?	Yes/No				

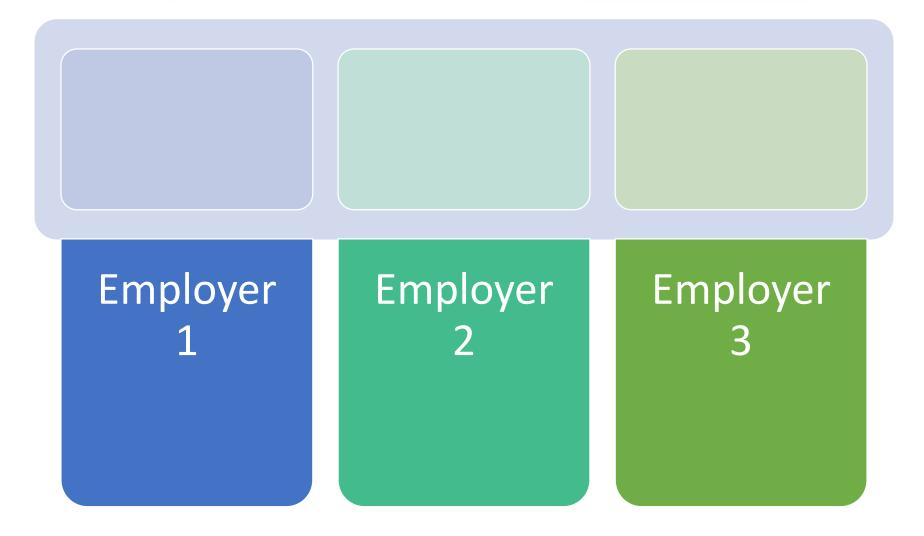
LMI Data Scavenger Hunt: [Occupation 2]

Level	Median Salary	2026 Jobs	Growth %	Annual Openings	CER
State	\$		%		
Region	\$		%		
Title SOC	\$		%		
Aligned to LMI Data?	Yes/No				
Targeted Occupation?	Yes/No				



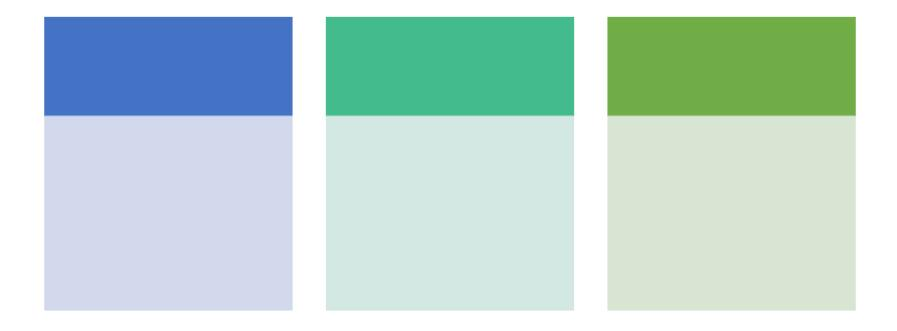
Level	Median Salary	2026 Jobs	Growth %	Annual Openings	CER
State	\$		%		
Region	\$		%		
Title SOC	\$		%		
Aligned to LMI Data?	Yes/No				
Targeted Occupation?	Yes/No				







Regional and State News





Scavenger Hunt Exercise





Scavenger Hunt Report-Out




- Are one or more of the occupations we are aligning to:
 - In-demand?
 - High-wage?
 - Good annual openings?
- Are they:
 - Hot?
 - Critical?
 - Ubiquitous?
- Are there sufficient regional jobs for:
 - Finding teachers and industry partners?
 - Work-based learning opportunities?
 - Graduates to find work?



Resource	For More Information
TWC Texas Wages	https://texaswages.com/
TWC list of Local Workforce Development Boards	https://twc.texas.gov/partners/workforce-development-boards- websites
Perkins IV and V	https://www.careertech.org/perkins
Emsi	https://www.economicmodeling.com/
Standard Occupational Classification	https://www.bls.gov/soc/
Onet	https://www.onetonline.org/
Classification of Instructional Programs	https://nces.ed.gov/pubs2002/cip2000/

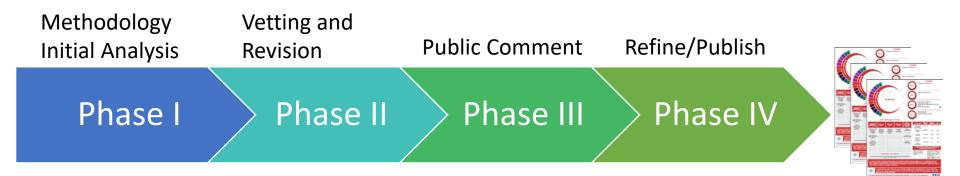


<u>echs@tea.texas.gov</u> <u>ptech@tea.texas.gov</u> <u>tstem@tea.texas.gov</u> <u>ccrsm@tea.texas.gov</u>



Christine Bailie, M.P.Aff. Assistant Director, Postsecondary Preparation Programs Division for College, Career and Military Preparation <u>Christine.Bailie@TEA.Texas.gov</u> 512-463-9326







A Look at New Statewide CTE Programs of Study

00 00 H

June 18th 3:15pm – 4:30pm Collinwood I