

Changes to the C1 and C2 Data Feed Schedules

Data Feed Manual Addition



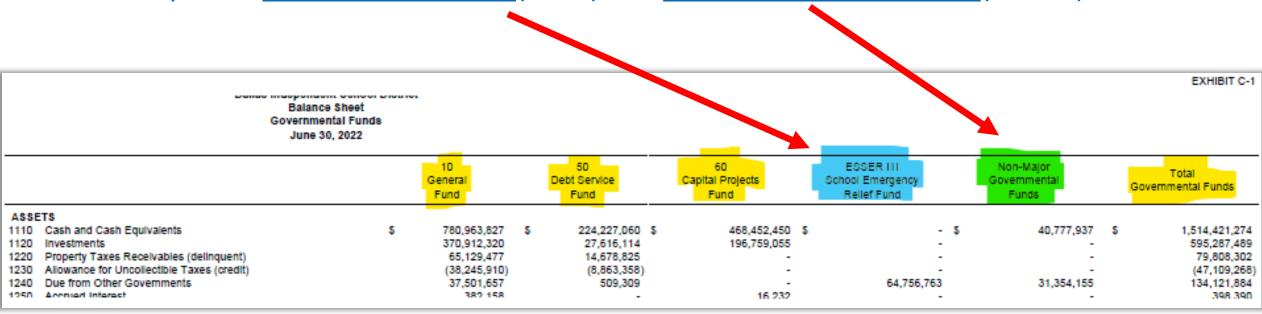
- Updates to the Audit application which will apply to the FY2023 Annual Financial Report (AFR) submission
- Two columns have been added to the data feed schedules:
 - Governmental Fund Balance Sheet, C1 and
 - Governmental Fund Statement of Revenues,
 Expenditures, and Changes in Fund Balance, C2.
- New columns on the C1 and C2:
 - Other Major Funds (OMF)
 - Other Non-Major Funds (ONMF)



- Other Major Funds (OMF)
 - Total of all <u>other</u> major funds listed on your audit, <u>excluding</u> child nutrition fund, debt service fund, or capital projects fund.

- Other Non-Major Funds (ONMF)
 - Column is sometimes labeled as Other Funds or Other Governmental Funds in the audit.

Examples of Other Major Funds (OMF) and Other Non-Major Funds (ONMF)



If you have more than one other major fund you will need to add them together and enter the total amount under the Other Major Funds (OMF) data feed field.





- Columns on the C1 and C2 for FY2023 data feed:
 - 10 General Fund
 - 24 Child Nutrition (Major) Fund
 - 50 Debt Service (Major) Fund
 - 60 Capital Projects (Major) Fund
 - OMF Other Major Funds
 - ONMF Other Non-Major Funds
 - 98 Total

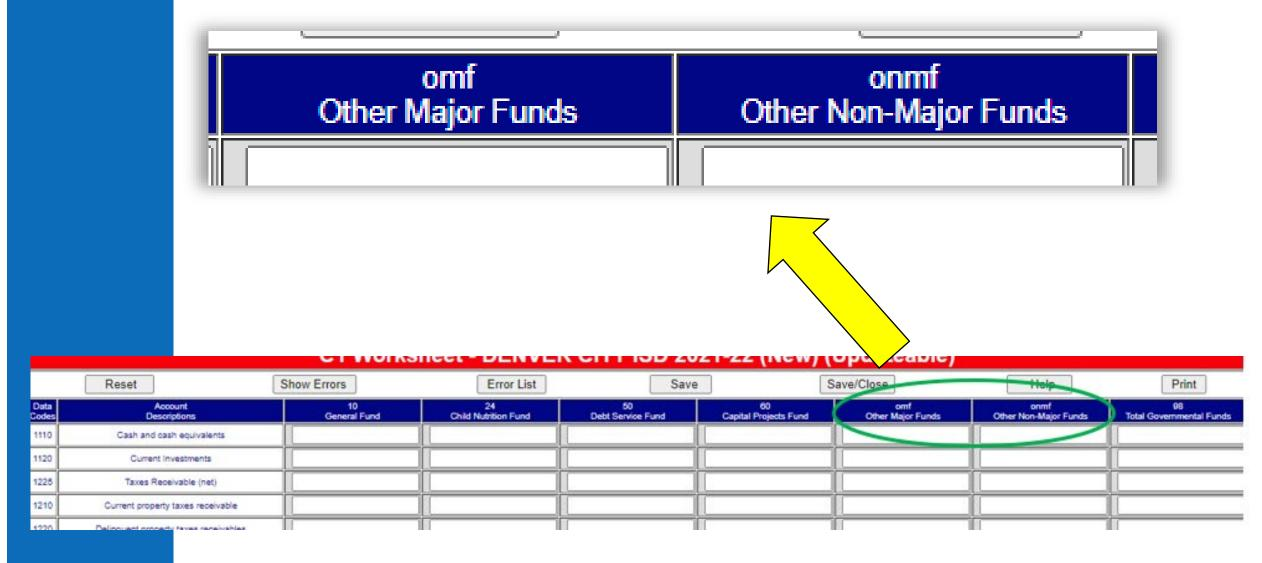


- On the C1 and C2 data feed schedules the amounts entered in each row should total across to the Total Governmental Funds column (98) amount.
- Do not break out and enter the amounts for
 - 24-Child Nutrition,
 - 50-Debt Service, or
 - 60- Capital Projects

unless they are <u>major funds reported on your audit</u> report's C1 and C2 schedules.



C1 and C2 Data Feed Example





Another Reminder: C1 Data Feed Schedule

- Review data feed schedule C1 to ensure amounts are entered in row 1000a, Total Assets and Deferred Outflows.
- If your audit does not list any 1700, Deferred outflow amounts you will need to enter the row 1000 Total assets amounts on row 1000a, Total Assets and Deferred Outflows.
- Be sure to click on the Save button after all entries.

1800	Restricted Assets					
1900	Other Assets			33,246,423		33,246,423
1000	Total assets	170,165,183		120,934,894	194,527,654	554,304,546
1700	Deferred outflows					
1000a	Total Assets and Deferred Outflows	170,165,183		120,934,894	194,527,654	554,304,546
Data Codes	Account Descriptions	10 General Fund	24 Child Nutrition Fund	50 Debt Service Fund	60 Capital Projects Fund	98 Total Governmental Funds



New Addition to the Data Feed Manual

- Added the data feed edit formulas for each schedule at the back of each manual.
 - Annual Financial Report Data Feed Standards (ISDs and ESCs)
 - Charter School Annual Financial Report Data Feed Standards
 - Governmental Charter School Annual Financial Report Data Feed Standards

Data Feed Edit Example - Schedule C-1 Data Feed Row Edit

Example of formula format:

```
98 (Total Governmental Funds) =
```

10 (General Fund) +

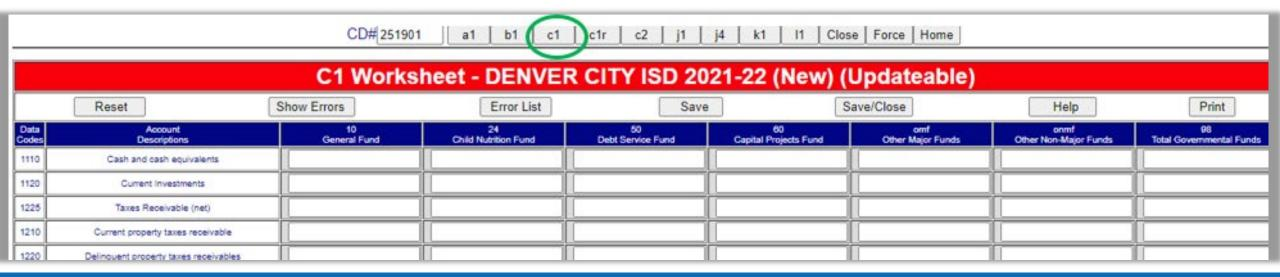
24 (Child Nutrition) +

50 (Debt Service Fund) +

60 (Capital Projects Fund) +

OMF (Other Major Funds) +

ONMF (Other Non-Major Funds)





Data Feed Edit Examples - Schedule C-1 Data Feed Row Edit

	<u>।</u>		<mark>10</mark>	<mark>24</mark>	<mark>50</mark>	<mark>60</mark>	omf	onmf	<mark>98</mark>	
Description	Audit Schedu	Audit Row	General Fund	Child Nutrition Fund	Debt Service Fund	Capital Projects Fund	Other Major Funds	Other Non- Major Funds	Total Governmental Funds	
Cash and cash equivalents	<mark>c1</mark>	<mark>1110</mark>								
Current Investments	<mark>c1</mark>	<mark>1120</mark>								

C1	c1_1110_98=c1_1110_ <mark>10</mark> +c1_1110_ <mark>24</mark> +c1_1110_ <mark>50</mark> +c1_1110_ <mark>60</mark> +c1_1110_ <mark>omf</mark> +c1_1110_ <mark>onmf</mark>
C1	c1_1120_98=c1_1120_10+c1_1120_24+c1_1120_50+c1_1120_60+c1_1120_omf+c1_1120_onmf



New Edit Checks on C1 and C2 Data Feed Schedule

- The audit application refers to the fiscal year by the actual year the school's fiscal year begins.
- For the fiscal year 2023 (FY2023), the system will refer to the year as 2022, which is the actual year the school's fiscal term begins 2022-2023.



Data Feed Submission Edits

Example of "year2021" referring to last's year submission for the FY2022.

C2 Worksheet

Edit Failures

(c2_3000_50_year2021)=(0100_50)

Totals: 0 = 35182829 Difference = 35182829

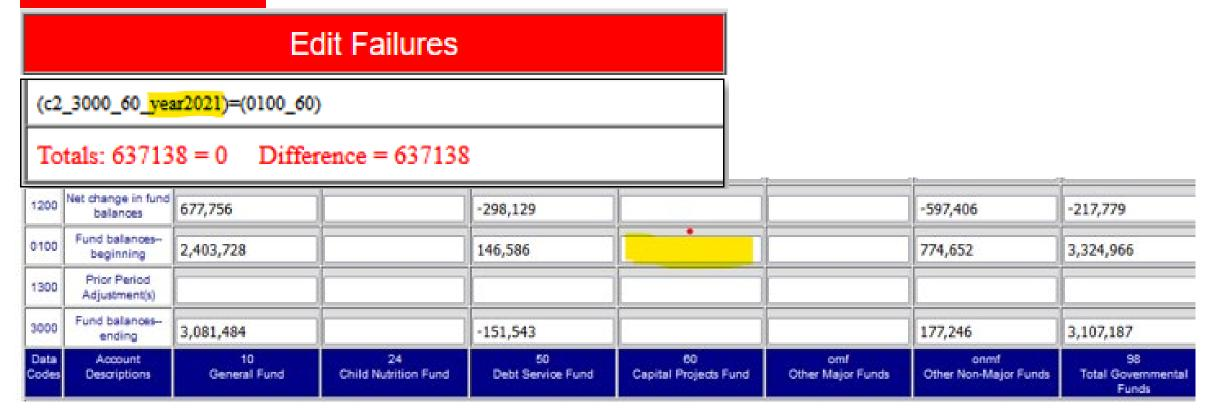
1200	Net change in fund balances	-7,327,601		10,695,502	-39,440,254		830,285	-35,242,068
0100	Fund balances beginning	166,662,882		35,182,829	81,614,051		34,517,840	317,977,602
1300	Prior Period Adjustment(s)							
3000	Fund balances ending	159,335,281		45,878,331	42,173,797		35,348,125	282,735,534
Data Codes	Account Descriptions	10 General Fund	24 Child Nutrition Fund	50 Debt Service Fund	60 Capital Projects Fund	omf Other Major Funds	onmf Other Non-Major Funds	98 Total Governmental Funds



Data Feed Submission Edits

Example of "year2021" to refer to last's year submission for the FY2022

C2 Worksheet





New Edit Checks on C1 and C2 Data Feed Schedule

Data feed application checks the prior year's ending balances to the current year's submission beginning balance, FY2022 to FY2023.

Disregard edits, if the following applies:

- If there is a new major fund in Child Nutrition (24), Debt Service (50), or Capital Project (60) on the FY2023 AFR, but not listed on the FY2022 AFR.
- If there was a major fund in Child Nutrition (24), Debt Service (50), or Capital Project (60) in the prior FY2022 AFR, but not listed on the FY2023 AFR.

Data feed submission can still be finalized.



Data Feed Submission Edits

Example of FY2023 Capital Projects Fund (60)

C2 Worksheet

Edit Failures

(c2_3000_60_year2021)=(0100_60)

Totals: 390064425 = 393361604 Difference = 3297179

1200	Net change in fund balances	21,068,328		-1,324,964	-148,243,187		3,252,211	-125,247,612
0100	Fund balances beginning	71,762,092		22,246,734	393,361,604		11,108,180	498,478,610
1300	Prior Period Adjustment(s)							
3000	Fund balances ending	92,830,420		20,921,770	245,118,417		14,360,391	373,230,998
Data Codes		10 General Fund	24 Child Nutrition Fund	50 Debt Service Fund	60 Capital Projects Fund	omf Other Major Funds	onmf Other Non-Major Funds	98 Total Governmental Funds

