

Commissioner's Update on A-F Accountability Model

OVERVIEW OF CURRENT WORK-IN-PROGRESS



A–F Accountability: Legislative Context

House Bill 2804, 84th Texas Legislature

"The commissioner shall evaluate school district and campus performance and assign each district and campus an overall performance rating of:"

A B C D or F



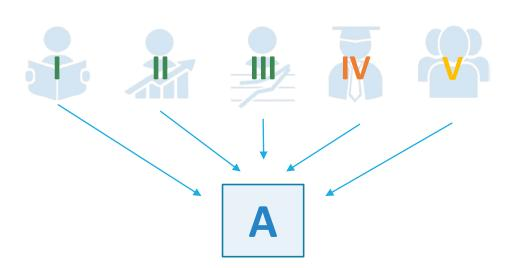


A-F Report Cards: How Districts and Campuses Are Graded



Grading

5 sets of performance indicators, or "domains." Each domain will also receive an individual grade.





A–F Accountability: Combining the Five Domains To Calculate Score

HB 2804 <u>does not</u> prescribe how each of the first three domains is to be individually weighted to calculate the combined **55%**

Graduation rate is **10%**; the remaining indicators are **25%**

Districts & campuses self-assign a letter grade for Domain V

55% of Overall Rating

35% of Overall Rating

10% of Overall Rating













TEA Approach to A-F Design : Two Philosophical Commitments

We want to adhere to two philosophical commitments with the design of the model.



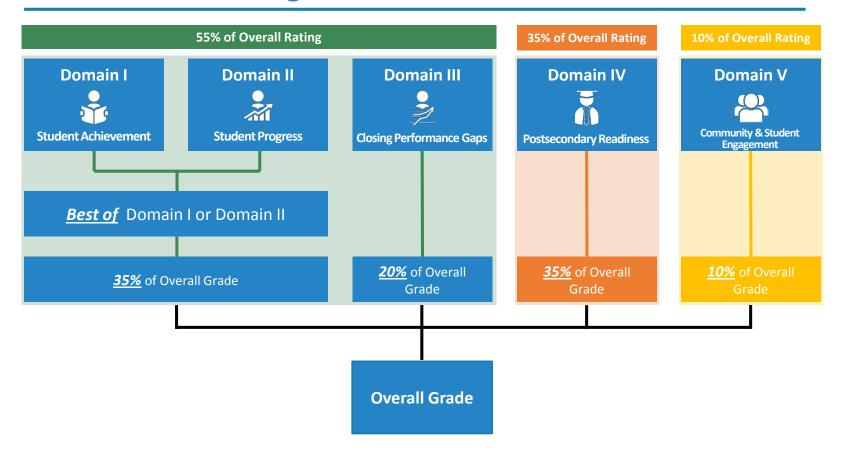
We **<u>DO NOT WANT</u>** the allocation of grades to be a forced distribution. We want it to be mathematically possible for every school district in Texas to get an "A".



We <u>WANT</u> stability in the model, we do not want the bar to keep changing. We want to commit to something where the bar will remain static for 5 years, where the rules don't change.

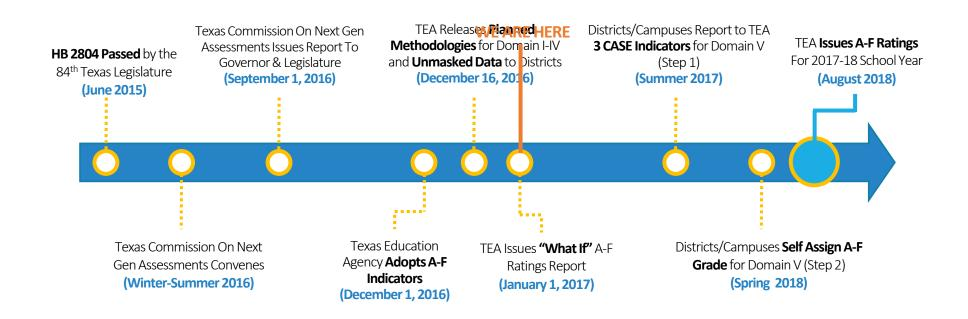


Current Work-In-Progress Model: Overall Grade Calculation



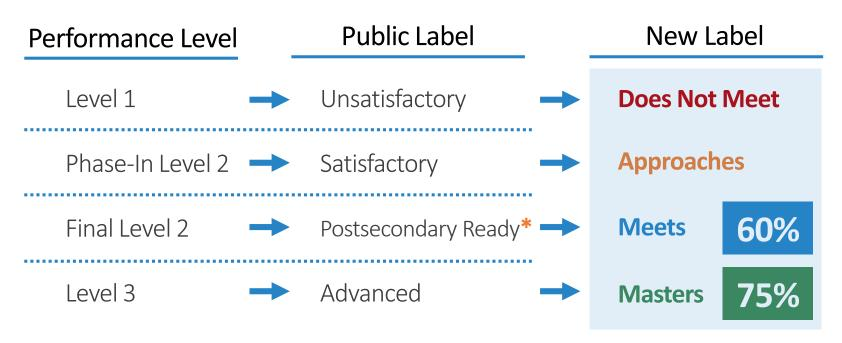


A-F Timeline: Implementation of HB 2804





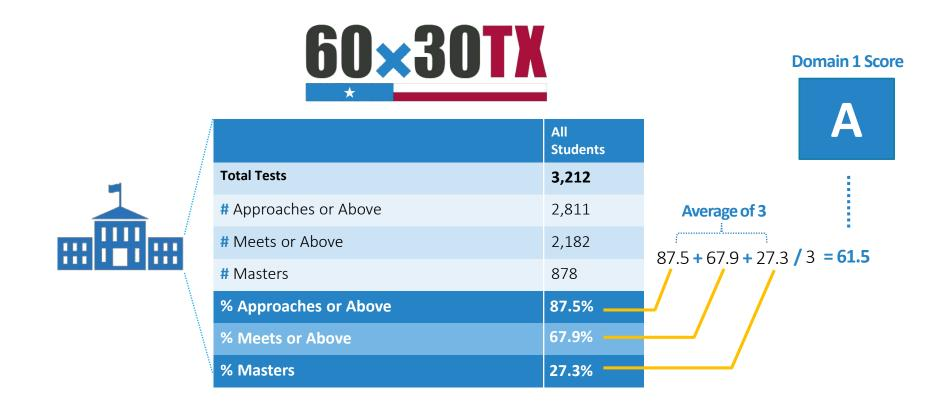
Domain I: Proposal To Measure Proficiency



^{*} This label has not been featured on Confidential Student Reports for parents.

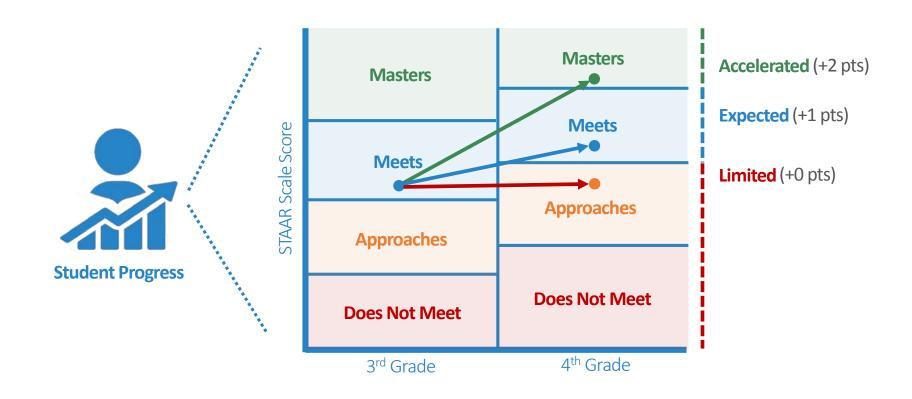


Domain I: Proposal on How To Calculate Domain I



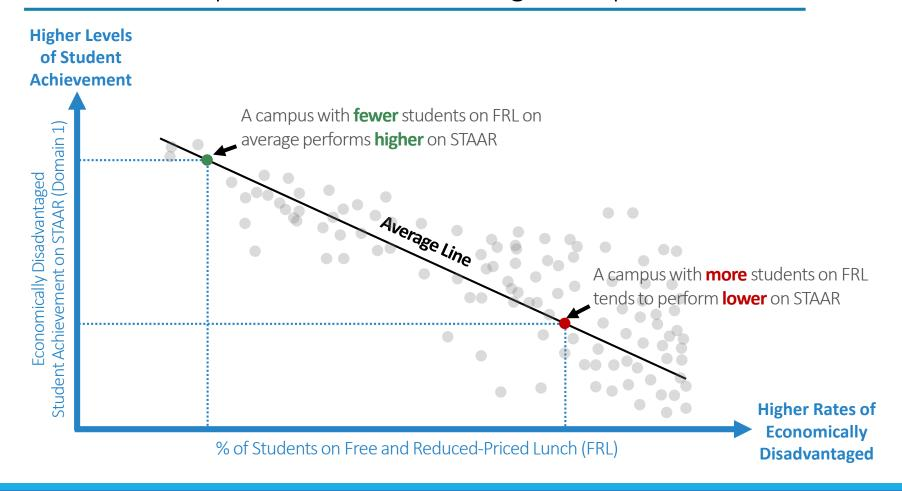


Domain II: How Growth Is Currently Calculated



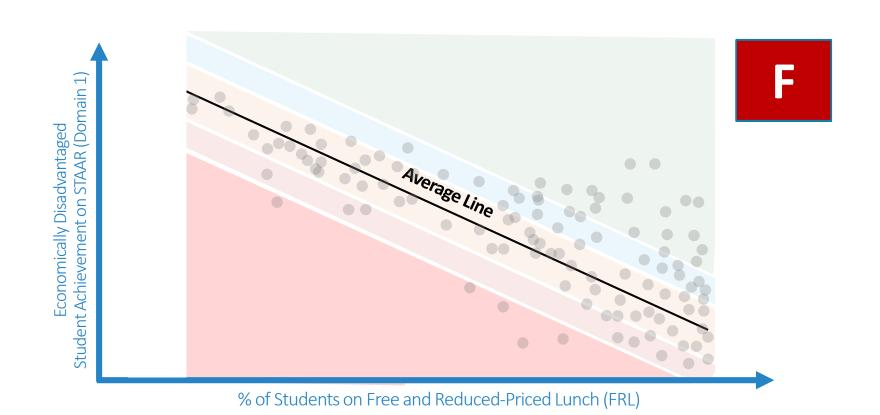


Domain III: Proposal To Calculate Closing the Gaps



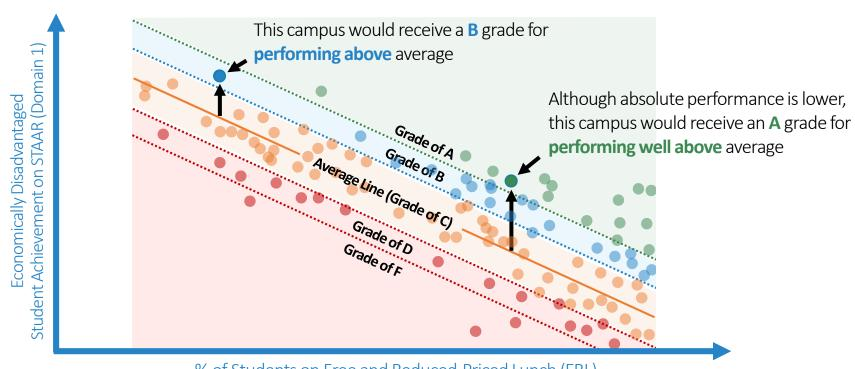


Domain III: Proposal To Calculate Closing the Gaps





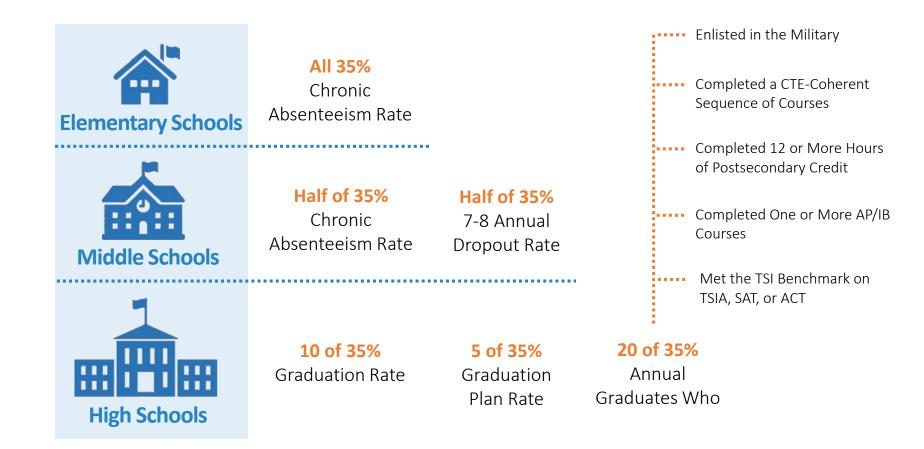
Domain III: Proposal To Calculate Closing the Gaps



% of Students on Free and Reduced-Priced Lunch (FRL)

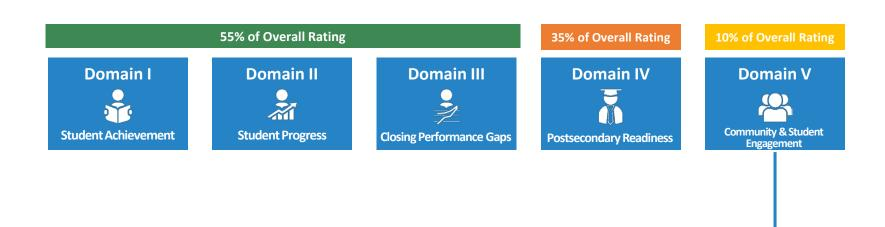


Domain IV: Calculating Domain IV Score





Domain V: Calculating Domain V Score



Districts Will Self-Assess Performance -



Learn More: Explore A-F Accountability Resources

tea.texas.gov/A-F